

# NYISO CEO/COO Report

**Rich Dewey** President & Chief Executive Officer

**Rick Gonzales** Senior Vice President & Chief Operating Officer

## **Management Committee Meeting**

November 30, 2022 Rensselaer, NY

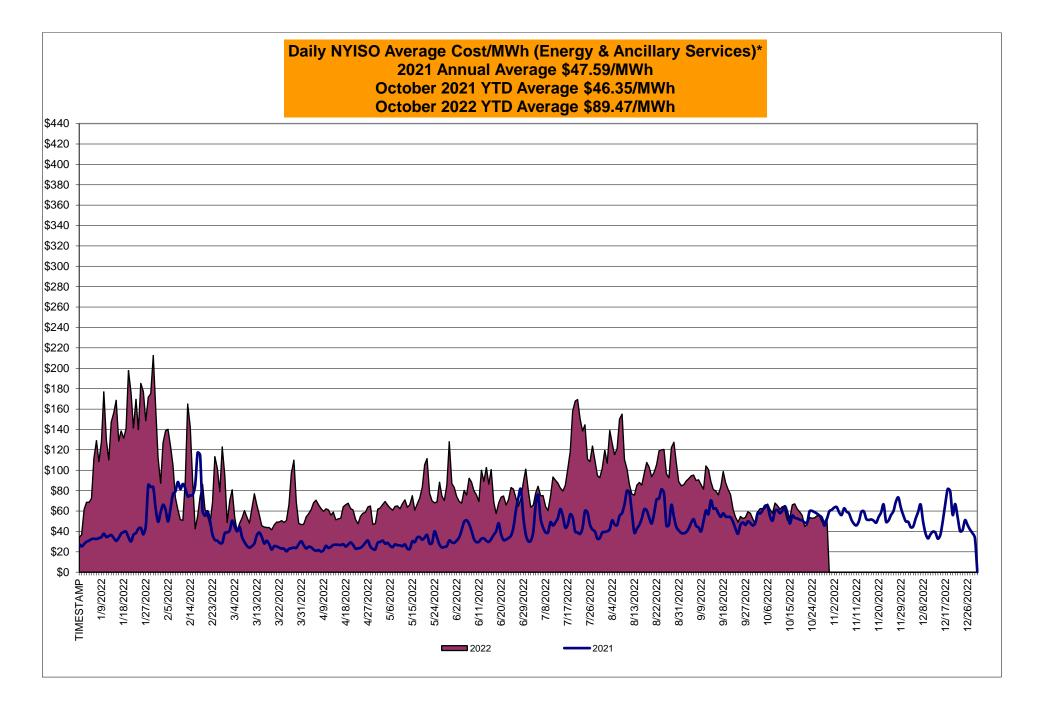
## NYISO CEO/COO Report

- CEO Report
- COO Report
  - Market Performance Highlights For Information Only
  - Operations Performance Metrics Monthly Report



## Market Performance Highlights October 2022

- LBMP for October is \$53.11/MWh; lower than \$78.91/MWh in September 2022 and higher than \$52.97/MWh in October 2021.
  - Day Ahead Load Weighted LBMPs and Real Time Load Weighted LBMPs are lower compared to September.
- October 2022 average year-to-date monthly cost of \$89.47/MWh is a 93% increase from \$46.35/MWh in October 2021.
- Average daily sendout is 359 GWh/day in October; lower than 411 GWh/day in September 2022 and 373 GWh/day in October 2021.
- Natural gas prices are lower and distillate prices are higher compared to the previous month.
  - Natural Gas (Transco Z6 NY) was \$4.68/MMBtu, down from \$6.60/MMBtu in September.
  - Natural gas prices (Transco Z6 NY) are up 3.8% year-over-year.
  - Jet Kerosene Gulf Coast was \$27.55/MMBtu, up from \$24.01/MMBtu in September.
  - Ultra Low Sulfur No.2 Diesel NY Harbor was \$30.66/MMBtu, up from \$24.66/MMBtu in September.
  - Distillate prices are up 66.8% year-over-year.
- Uplift per MWh is higher compared to the previous month.
  - Uplift (not including NYISO cost of operations) is (\$0.45)/MWh; higher than (\$0.78)/MWh in September.
    - Local Reliability Share is \$0.27/MWh, lower than \$0.39/MWh in September.
    - Statewide Share is (\$0.72)/MWh, higher than (\$1.18)/MWh in September.
  - TSA \$ per NYC MWh is \$0.00/MWh.
  - Total uplift costs (Schedule 1 components including NYISO Cost of Operations) are higher than September.

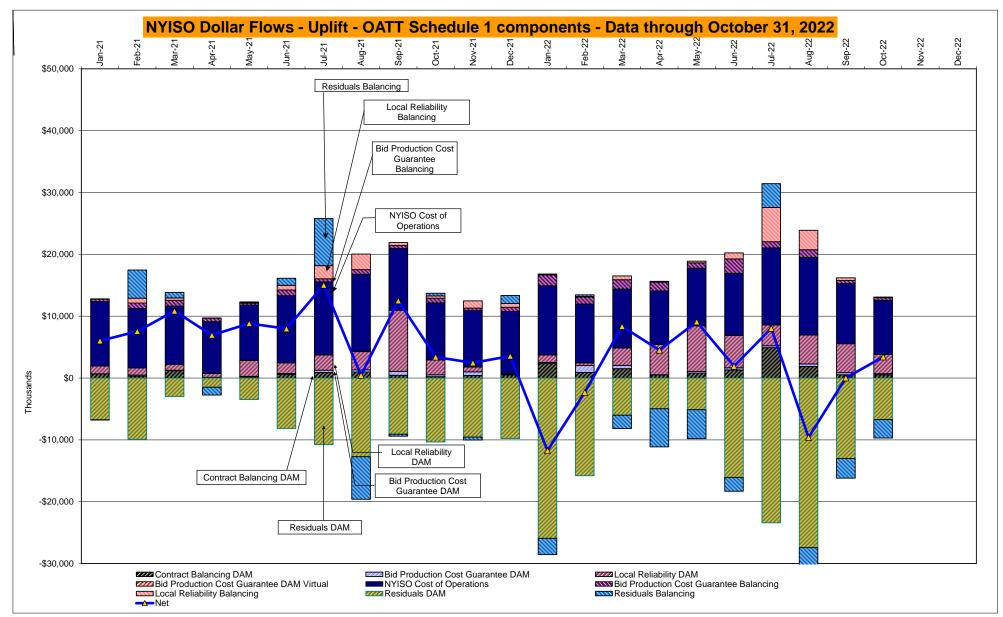


\* Excludes ICAP payments.

			trom t	he LBMP (	Customer	point of v	IEW					
2022	January	<u>February</u>	March	<u>April</u>	May	<u>June</u>	<u>July</u>	<u>August</u>	<u>September</u>	<u>October</u>	November	December
LBMP	134.79	94.06	56.78	56.46	70.60	76.72	99.47	108.85	78.91	53.11		
NTAC	1.43	0.95	1.48	1.17	2.46	2.07	3.65	1.69	1.44	3.21		
Reserve	1.26	1.21	0.83	0.81	0.74	0.66	0.87	0.65	0.86	1.02		
Regulation	0.27	0.19	0.17	0.12	0.13	0.15	0.12	0.13	0.18	0.18		
NYISO Cost of Operations	0.73	0.72	0.74	0.74	0.74	0.75	0.76	0.76	0.76	0.73		
FERC Fee Recovery	0.07	0.08	0.09	0.10	0.09	0.08	0.06	0.06	0.09	0.10		
Uplift	(1.50)	(1.73)	(0.09)	(0.36)	(0.05)	(0.61)	(1.58)	(1.91)	(0.78)	(0.45)		
Uplift: Local Reliability Share	0.09	0.04	0.27	0.43	0.60	0.46	0.54	0.47	0.39	0.27		
Uplift: Statewide Share	(1.59)	(1.77)	(0.36)	(0.79)	(0.65)	(1.07)	(2.12)	(2.38)	(1.18)	(0.72)		
Voltage Support and Black Start	0.42	0.41	0.43	0.43	0.43	0.43	0.43	0.43	0.44	0.42		
Avg Monthly Cost	137.41	95.82	60.34	59.38	75.07	80.17	103.73	110.61	81.81	58.26		
Avg YTD Cost	137.49	118.36	100.65	91.92	88.82	87.37	90.31	93.42	92.27	89.47		
TSA \$ per NYC MWh	0.00	2.98	0.00	0.00	0.11	0.00	3.98	1.70	0.06	0.00		
2021	January	February	March	April	May	June	July	August	<u>September</u>	October	November	December
LBMP	37.83	63.70	28.59	22.79	25.72	39.37	45.16	55.48	47.68	52.97	53.92	47.99
NTAC	1.35	1.20	1.26	1.54	2.09	2.05	2.01	1.37	1.23	1.67	2.03	1.40
Reserve	0.49	0.81	0.57	0.56	0.54	0.45	0.44	0.44	0.50	0.75	0.70	0.57
Regulation	0.07	0.13	0.09	0.10	0.08	0.07	0.06	0.05	0.09	0.13	0.15	0.11
NYISO Cost of Operations	0.74	0.74	0.74	0.74	0.76	0.76	0.76	0.76	0.75	0.74	0.75	0.73
FERC Fee Recovery	0.08	0.09	0.09	0.11	0.10	0.08	0.07	0.06	0.08	0.09	0.09	0.08
Uplift	(0.31)	(0.15)	0.11	(0.12)	(0.19)	(0.50)	(0.09)	(0.81)	0.00	(0.59)	(0.58)	(0.48)
Uplift: Local Reliability Share	0.09	0.15	0.11	0.06	0.22	0.17	0.30	0.33	0.78	0.23	0.16	0.05
Uplift: Statewide Share	(0.40)	(0.30)	0.00	(0.18)	(0.41)	(0.68)	(0.39)	(1.14)	(0.78)	(0.81)	(0.74)	(0.53)
Voltage Support and Black Start	0.43	0.43	0.43	0.44	0.44	0.44	0.44	0.44	0.44	0.43	0.44	0.42
Avg Monthly Cost	40.61	66.87	31.81	26.06	29.45	42.65	48.79	57.73	50.70	56.11	57.43	50.76
Avg YTD Cost	40.69	52.99	46.57	42.41	40.10	40.59	42.05	44.63	45.34	46.35	47.29	47.59
TSA \$ per NYC MWh	0.00	0.00	0.00	0.00	0.52	0.90	0.93	0.24	0.56	0.39	0.10	0.00

#### NYISO Average Cost/MWh (Energy and Ancillary Services) \*

from the LBMP Customer point of view



DAM Contract Balancing amounts are for payments made to generating units to make them whole for being dispatched below their Day-Ahead schedule, as a result of out-of-merit dispatches.

DAM Bid Production Cost Guarantees for Virtual Transactions are included in the chart and are shown from the inception of Virtual Transactions. These values are small and cannot be identified on the chart.

DAM residuals consist of both energy and loss revenue collections and payments. By design, there is a net over collection of revenues due to the difference between the marginal losses paid to generation and the average losses charged to loads.

#### **NYISO Markets Transactions**

22	<u>January</u>	February	March	<u>April</u>	May	<u>June</u>	<u>July</u>	<u>August</u>	September	October	<u>November</u>	Dec
Day Ahead Market MWh	14,327,101	12,477,485	12,137,757	10,992,578	12,176,102	12,945,740	15,905,937	15,770,210	12,467,212	11,527,745		
DAM LSE Internal LBMP Energy Sales	57%	56%	59%	56%	55%	60%	64%	63%	62%	58%		
DAM External TC LBMP Energy Sales	7%	8%	3%	5%	6%	3%	3%	3%	2%	3%		
DAM Bilateral - Internal Bilaterals	28%	28%	29%	31%	31%	29%	26%	26%	27%	30%		
DAM Bilateral - Importl/Non-LBMP Market Bilaterals	4%	4%	4%	5%	4%	4%	4%	5%	6%	5%		
DAM Bilateral - Export/Non-LBMP Market Bilaterals	2%	2%	2%	2%	2%	2%	1%	1%	2%	2%		
DAM Bilateral - Wheel Through Bilaterals	2%	2%	2%	2%	2%	2%	2%	2%	2%	2%		
Balancing Energy Market MWh	942,823	742,449	758,386	772,666	378,503	464,231	567,602	785,464	361,883	379,932		
Balancing Energy LSE Internal LBMP Energy Sales	88%	83%	76%	60%	65%	66%	72%	86%	66%	45%		
Balancing Energy External TC LBMP Energy Sales	16%	19%	24%	33%	32%	36%	23%	14%	34%	55%		
Balancing Energy Bilateral - Internal Bilaterals	1%	2%	2%	0%	5%	2%	1%	0%	1%	0%		
Balancing Energy Bilateral - Importl/Non-LBMP Market Bilaterals	0%	0%	0%	0%	2%	2%	2%	0%	0%	0%		
Balancing Energy Bilateral - Export/Non-LBMP Market Bilaterals	4%	9%	8%	7%	9%	8%	6%	3%	5%	7%		
Balancing Energy Bilateral - Wheel Through Bilaterals	-9%	-13%	-10%	-1%	-12%	-14%	-4%	-3%	-5%	-7%		
Transactions Summary												
LBMP	67%	66%	65%	62%	63%	64%	68%	68%	65%	62%		
Internal Bilaterals	26%	27%	27%	29%	30%	28%	25%	25%	27%	29%		
Import Bilaterals	3%	4%	4%	4%	4%	4%	3%	4%	6%	5%		
Export Bilaterals	2%	2%	2%	2%	2%	2%	2%	1%	2%	2%		
Wheels Through	1%	1%	2%	2%	2%	2%	1%	1%	2%	1%		
Market Share of Total Load												
Day Ahead Market	93.8%	94.4%	94.1%	93.4%	97.0%	96.5%	96.6%	95.3%	97.2%	96.8%		
Balancing Energy +	6.2%	5.6%	5.9%	6.6%	3.0%	3.5%	3.4%	4.7%	2.8%	3.2%		
Total MWH	15,269,924	13,219,933	12,896,143	11,765,244	12,554,605	13,409,971	16,473,538	16,555,674	12,829,095	11,907,677		
Average Daily Energy Sendout/Month GWh	451	429	390	359	372	422	509	514	411	359		

<u>2021</u>	January	February	March	April	May	June	July	August	September	October	November	<u>December</u>
Day Ahead Market MWh	14,108,848	13,325,329	12,843,278	11,204,262	11,854,214	14,120,662	15,843,724	16,032,238	12,759,550	11,852,213	11,496,431	13,068,538
DAM LSE Internal LBMP Energy Sales	60%	59%	56%	55%	56%	61%	65%	64%	61%	59%	60%	57%
DAM External TC LBMP Energy Sales	5%	4%	3%	2%	2%	3%	2%	4%	3%	4%	3%	6%
DAM Bilateral - Internal Bilaterals	31%	30%	32%	35%	35%	29%	27%	26%	29%	30%	32%	30%
DAM Bilateral - Importl/Non-LBMP Market Bilaterals	1%	4%	4%	5%	4%	4%	3%	3%	4%	4%	3%	3%
DAM Bilateral - Export/Non-LBMP Market Bilaterals	2%	2%	2%	2%	2%	1%	1%	1%	2%	2%	2%	2%
DAM Bilateral - Wheel Through Bilaterals	2%	2%	3%	2%	2%	2%	2%	2%	2%	2%	1%	2%
Balancing Energy Market MWh	29,179	-308,157	-70,279	30,603	-36,350	247,874	-367,232	454,982	543,392	511,553	639,571	675,223
Balancing Energy LSE Internal LBMP Energy Sales	-215%	-151%	-367%	-456%	-398%	53%	-135%	82%	65%	63%	74%	87%
Balancing Energy External TC LBMP Energy Sales	374%	59%	365%	578%	440%	60%	41%	34%	40%	39%	26%	18%
Balancing Energy Bilateral - Internal Bilaterals	49%	4%	27%	34%	0%	-1%	3%	3%	1%	2%	2%	2%
Balancing Energy Bilateral - Importl/Non-LBMP Market Bilaterals	0%	0%	0%	0%	0%	0%	0%	0%	0%	1%	0%	0%
Balancing Energy Bilateral - Export/Non-LBMP Market Bilaterals	50%	5%	32%	34%	21%	5%	3%	2%	4%	5%	7%	8%
Balancing Energy Bilateral - Wheel Through Bilaterals	-158%	-17%	-158%	-90%	-163%	-17%	-11%	-21%	-9%	-10%	-8%	-15%
Transactions Summary												
LBMP	65%	62%	59%	57%	58%	65%	66%	69%	66%	64%	65%	65%
Internal Bilaterals	31%	31%	33%	35%	35%	29%	28%	25%	27%	28%	30%	28%
Import Bilaterals	1%	4%	4%	5%	4%	3%	3%	3%	4%	4%	3%	3%
Export Bilaterals	2%	2%	2%	2%	2%	2%	1%	1%	2%	2%	2%	2%
Wheels Through	2%	2%	2%	2%	2%	1%	1%	1%	2%	2%	0%	1%
Market Share of Total Load												
Day Ahead Market	99.8%	102.4%	100.6%	99.7%	100.3%	98.3%	102.4%	97.2%	95.9%	95.9%	94.7%	95.1%
Balancing Energy +	0.2%	-2.4%	-0.6%	0.3%	-0.3%	1.7%	-2.4%	2.8%	4.1%	4.1%	5.3%	4.9%
Total MWH	14,138,027	13,017,172	12,772,999	11,234,865	11,817,864	14,368,536	15,476,492	16,487,220	13,302,943	12,363,765	12,136,001	13,743,761
Average Daily Energy Sendout/Month GWh	427	434	381	354	365	458	483	504	420	373	387	408

+ Balancing Energy: Load(MW) purchased at Real Time LBMP.
 \* The signs for the detail section intuitively reflect the direction of power flow eliminating the use of double negatives when Balancing Energy is negative.

Market Mitigation and Analysis Prepared: 11/9/2022 2:21 PM

Notes: Percent totals may not equal 100% due to rounding.

Virtual Transactions are not reflected in this chart.

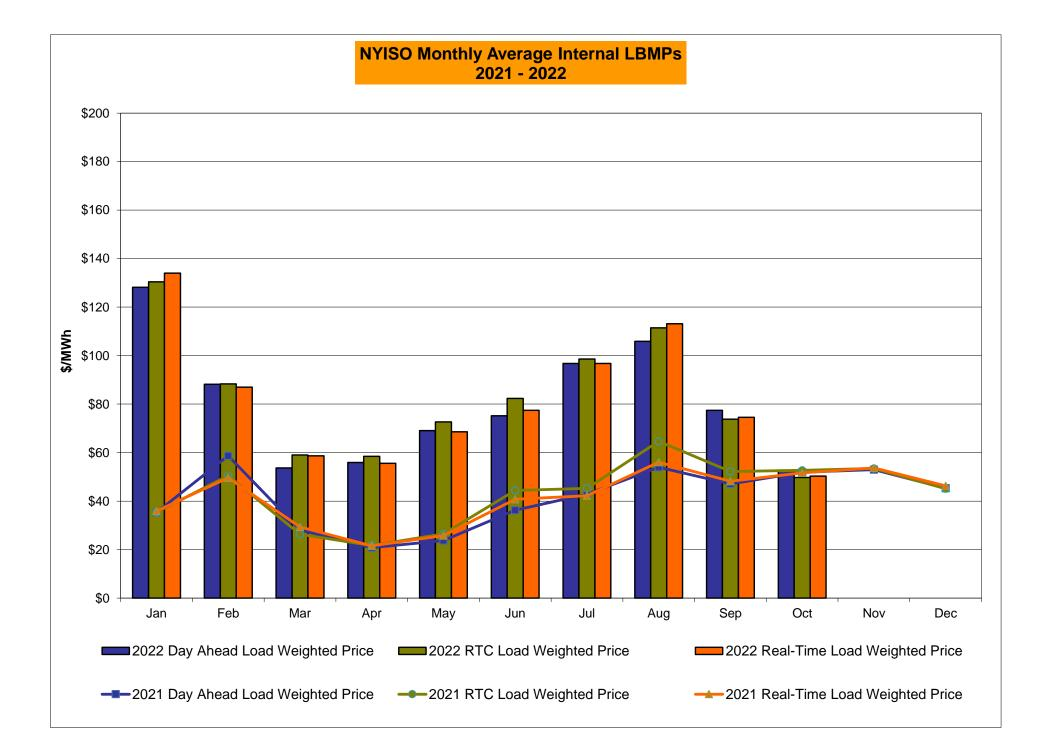
#### NYISO Markets 2022 Energy Statistics

	<u>January</u>	<b>February</b>	March	<u>April</u>	May	<u>June</u>	July	August	<u>September</u>	<u>October</u>	November December
DAY AHEAD LBMP											
Price *	\$124.39	\$85.98	\$52.41	\$55.23	\$66.11	\$72.43	\$90.42	\$100.71	\$74.23	\$51.77	
Standard Deviation	\$51.94	\$39.56	\$18.64	\$11.05	\$21.60	\$19.84	\$40.00	\$33.52	\$22.13	\$11.85	
Load Weighted Price **	\$128.16	\$88.17	\$53.69	\$55.96	\$69.05	\$75.15	\$96.74	\$105.93	\$77.41	\$52.79	
RTC LBMP											
Price *	\$127.16	\$85.48	\$57.58	\$57.33	\$68.27	\$78.66	\$92.25	\$104.69	\$70.59	\$48.87	
	+ -					-		+			
Standard Deviation	\$77.62	\$55.20	\$38.62	\$21.09	\$42.87	\$49.85	\$49.28	\$51.96	\$28.06	\$13.16	
Load Weighted Price **	\$130.45	\$88.33	\$59.03	\$58.49	\$72.67	\$82.33	\$98.61	\$111.42	\$73.81	\$49.76	
REAL TIME LBMP											
Price *	\$130.43	\$83.85	\$57.00	\$54.45	\$65.07	\$74.01	\$90.23	\$105.61	\$71.11	\$49.26	
Standard Deviation	\$93.35	\$57.99	\$44.52	\$20.46	\$33.01	\$41.27	\$54.20	\$69.83	\$30.72	\$17.89	
Load Weighted Price **	\$133.98	\$86.99	\$58.64	\$55.57	\$68.60	\$77.40	\$96.79	\$113.16	\$74.57	\$50.30	
Average Daily Energy Sendout/Month GWh	451	429	390	359	372	422	509	514	411	359	

#### NYISO Markets 2021 Energy Statistics

	<u>January</u>	<u>February</u>	<u>March</u>	<u>April</u>	<u>May</u>	<u>June</u>	<u>July</u>	<u>August</u>	<u>September</u>	<u>October</u>	November	December
DAY AHEAD LBMP Price * Standard Deviation Load Weighted Price **	\$34.37 \$14.58 \$35.31	\$57.30 \$24.48 \$58.67	\$27.47 \$8.23 \$28.12	\$20.46 \$4.58 \$20.81	\$22.95 \$6.28 \$23.75	\$33.36 \$15.88 \$36.28	\$40.38 \$15.56 \$42.84	\$50.30 \$22.37 \$53.93	\$45.48 \$12.42 \$47.08	\$50.66 \$11.04 \$51.92	\$51.90 \$11.83 \$52.98	\$44.24 \$13.72 \$45.33
	ψ00.01	φ30.07	Ψ20.12	φ20.01	ψ20.70	ψ00.20	Ψ-2.0-	ψ00.00	Ψ <b>1</b> .00	ψ01.02	ψ02.00	ψ-0.00
<u>RTC LBMP</u> Price * Standard Deviation Load Weighted Price **	\$34.32 \$20.93 \$35.40	\$49.25 \$23.34 \$50.48	\$25.59 \$12.67 \$26.37	\$21.30 \$7.91 \$21.67	\$25.36 \$11.17 \$26.50	\$39.69 \$34.08 \$44.41	\$42.25 \$47.97 \$45.27	\$58.87 \$47.79 \$64.66	\$50.07 \$22.24 \$52.21	\$51.41 \$13.96 \$52.71	\$52.37 \$16.97 \$53.44	\$44.16 \$17.49 \$45.12
REAL TIME LBMP		•	<b>,</b>	• -	•	Ŧ	<b>T</b> -	•	• -	<b>,</b> -	•	•
Price * Standard Deviation Load Weighted Price **	\$34.59 \$29.47 \$35.89	\$48.22 \$26.46 \$49.57	\$28.06 \$26.13 \$29.33	\$21.10 \$10.07 \$21.55	\$24.62 \$10.91 \$25.78	\$36.58 \$25.43 \$40.76	\$39.61 \$26.73 \$42.20	\$51.46 \$37.53 \$56.04	\$46.37 \$18.08 \$48.21	\$50.41 \$14.93 \$51.66	\$52.52 \$20.97 \$53.68	\$45.13 \$23.65 \$46.29
Average Daily Energy Sendout/Month GWh	427	434	381	354	365	458	483	504	420	373	387	408

\* Average zonal load weighted prices.
\*\* Average zonal load weighted prices, load weighted in each hour.

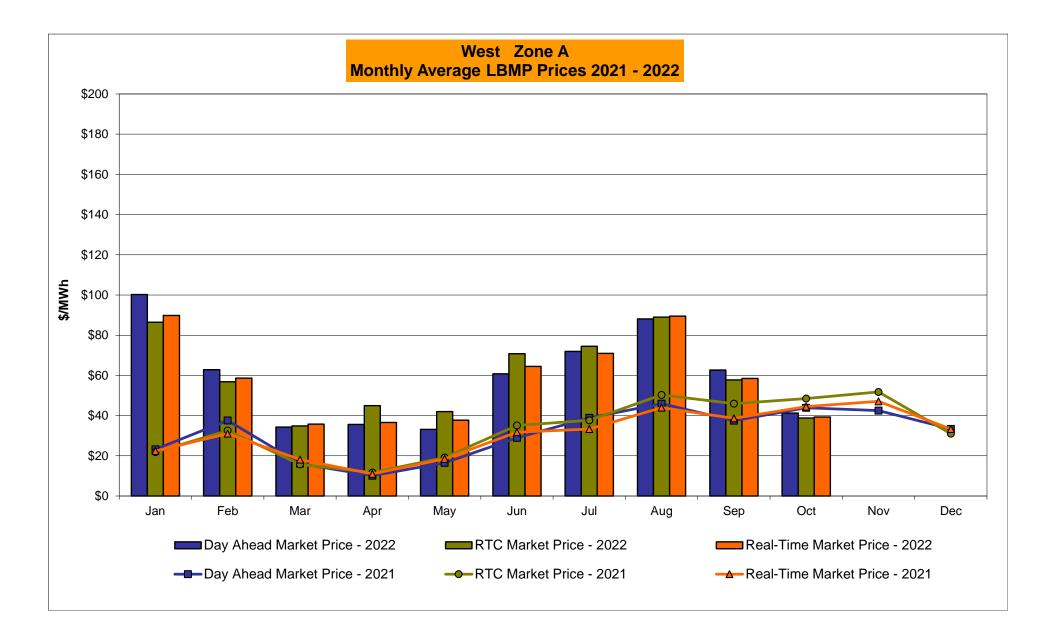


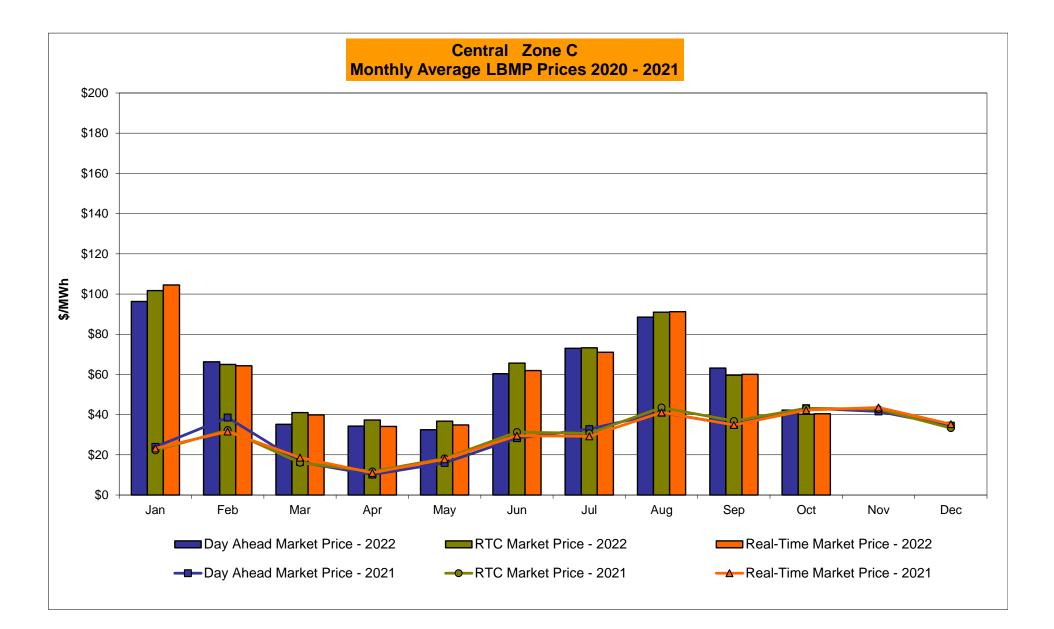
#### October 2022 Zonal LBMP Statistics for NYISO (\$/MWh)

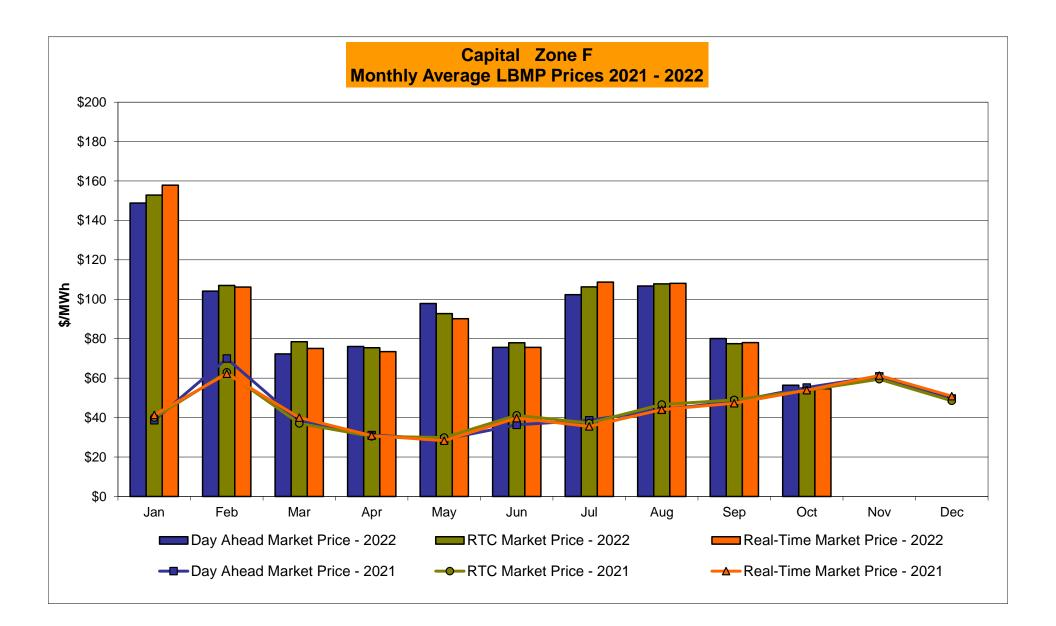
	WEST <u>Zone A</u>	GENESEE Zone B	NORTH <u>Zone D</u>	CENTRAL Zone C	MOHAWK VALLEY <u>Zone E</u>	CAPITAL Zone F	HUDSON VALLEY <u>Zone G</u>	MILLWOOD <u>Zone H</u>	DUNWOODIE <u>Zone I</u>	NEW YORK CITY <u>Zone J</u>	LONG ISLAND <u>Zone K</u>
DAY AHEAD LBMP	44.00	44.00	07.54	40.00	40.04	50.47	54.00	54.40	54.50	50.70	00.00
Unweighted Price *	41.29	41.22	37.51	42.23	42.91	56.47	54.02	54.42	54.56	56.76	62.39
Standard Deviation	11.76	12.19	13.99	12.40	12.46	13.14	12.26	12.33	12.34	12.75	15.79
RTC LBMP											
Unweighted Price *	38.76	38.39	35.29	40.17	40.11	54.18	50.97	51.30	51.36	52.90	60.82
Standard Deviation	17.39	15.85	18.27	17.11	16.29	16.25	12.49	12.48	12.48	13.00	32.62
REAL TIME LBMP											
Unweighted Price *	39.30	39.30	35.90	40.45	40.75	54.62	51.55	51.87	51.93	53.68	59.68
Standard Deviation	20.13	19.66	21.61	19.93	19.91	22.93	19.07	19.19	19.19	19.68	27.72

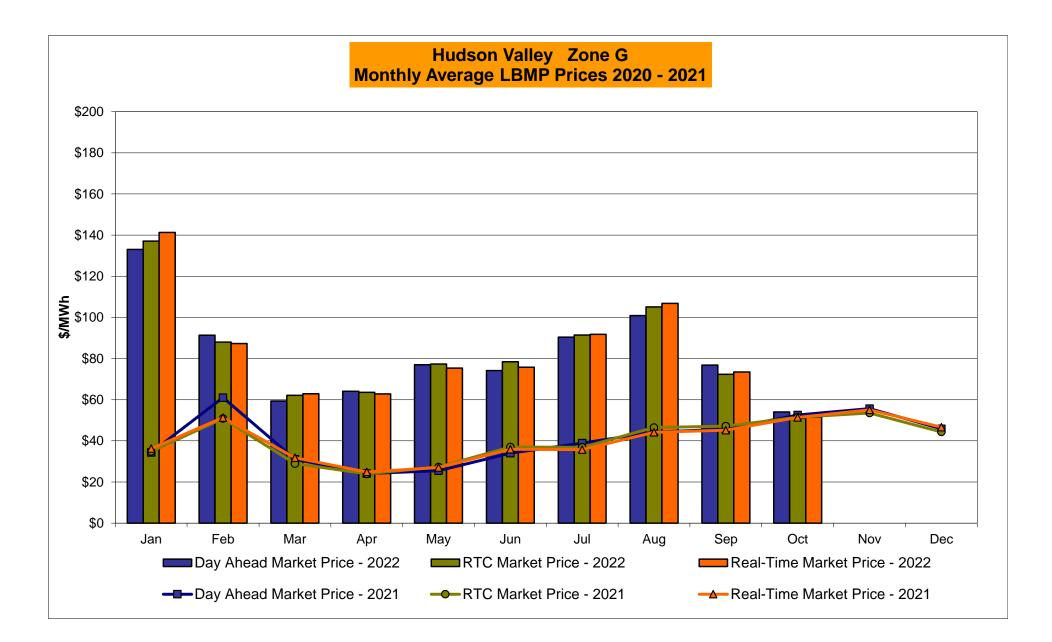
	ONTARIO	HYDRO QUEBEC	HYDRO QUEBEC		NEW		NORTHPORT-				<b>_</b> .
	IESO	(Wheel)	(Import/Export)	PJM	ENGLAND	CABLE	NORWALK	NEPTUNE	LINDEN VFT	HUDSON	Dennison
						<u>Controllable</u>	Controllable	Controllable	Controllable	Controllable	Controllable
	<u>Zone O</u>	Zone M	Zone M	<u>Zone P</u>	<u>Zone N</u>	Line	Line	Line	Line	<u>Line</u>	Line
DAY AHEAD LBMP											
Unweighted Price *	40.34	38.49	38.49	48.11	53.34	62.94	57.12	58.58	56.64	55.46	36.37
Standard Deviation	11.41	12.95	12.95	11.26	11.73	17.77	12.50	13.57	12.74	12.36	14.14
RTC LBMP											
Unweighted Price *	36.96	35.74	35.74	45.25	51.17	61.37	57.93	56.38	52.43	51.86	35.10
Standard Deviation	14.64	17.63	17.63	12.15	13.61	40.48	29.95	21.94	12.73	12.66	18.45
REAL TIME LBMP											
Unweighted Price *	39.34	36.49	36.49	45.68	52.11	60.53	52.57	56.01	53.20	52.49	35.23
Standard Deviation	20.08	21.07	21.07	16.75	20.39	36.33	25.90	22.65	19.39	19.35	21.52

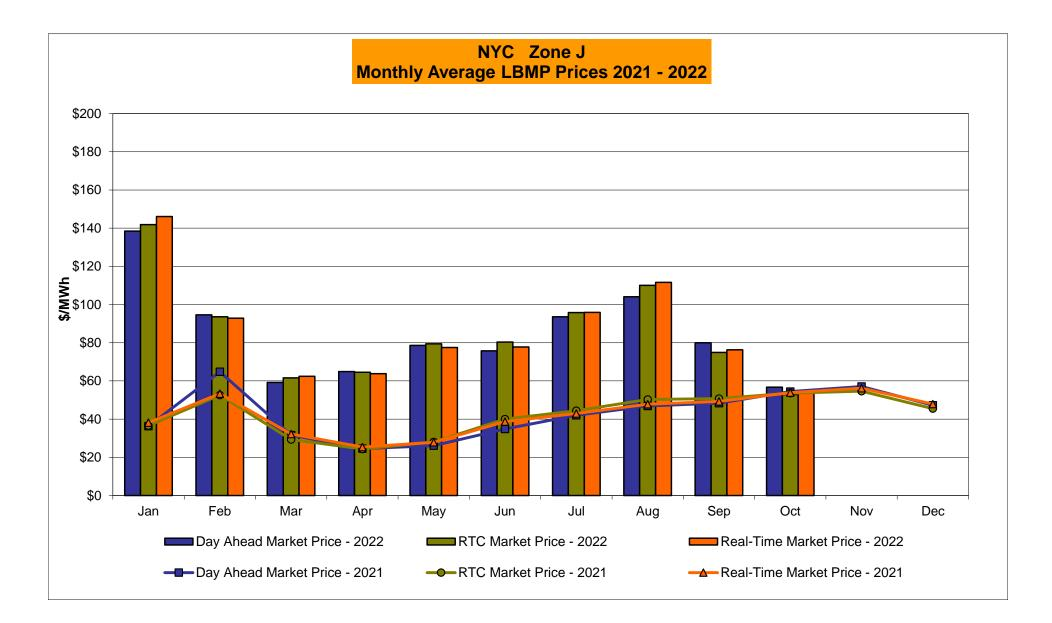
\* Straight LBMP averages

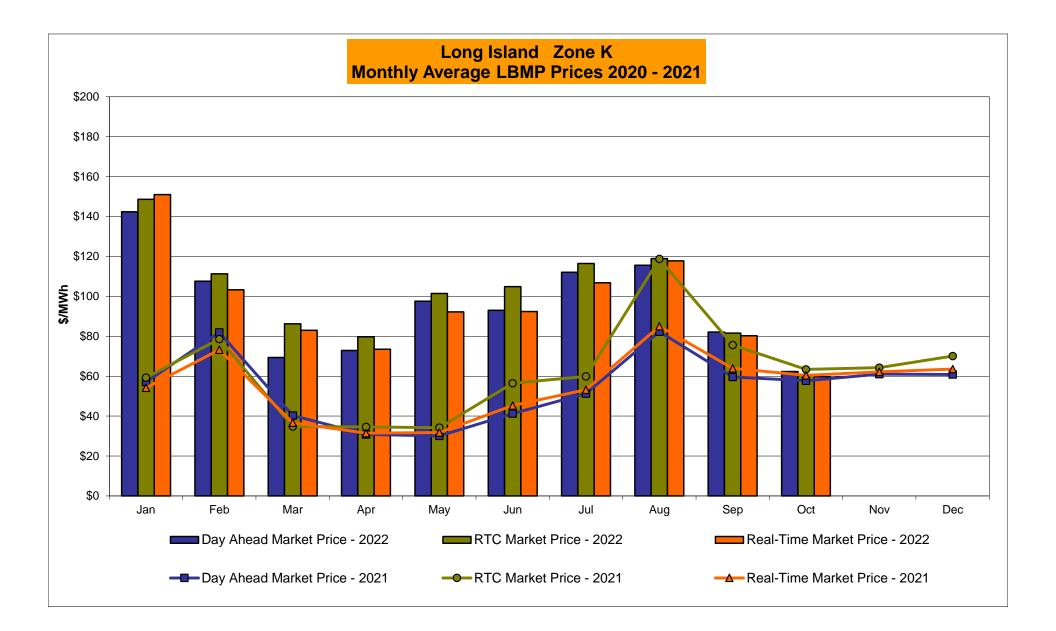


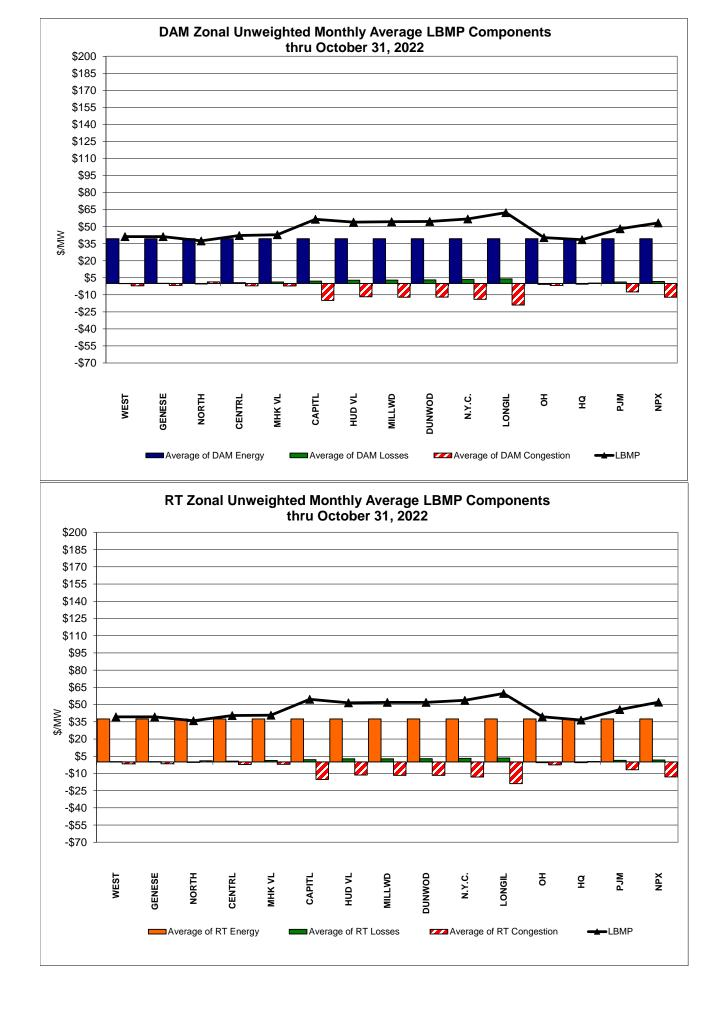






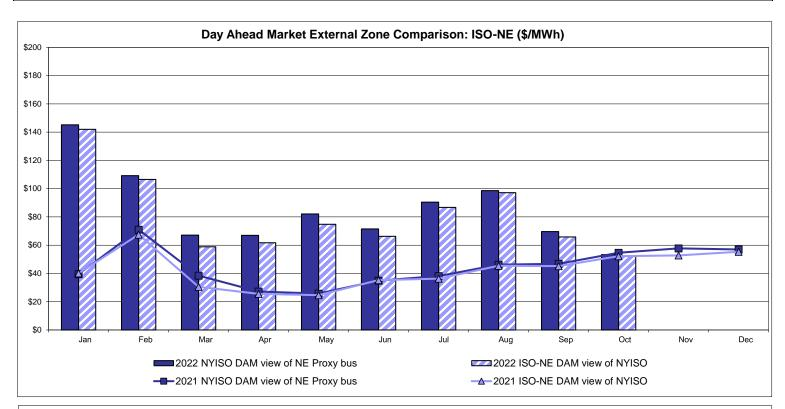


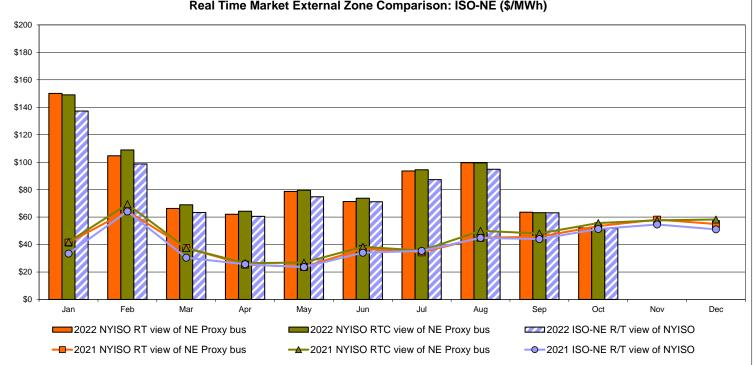




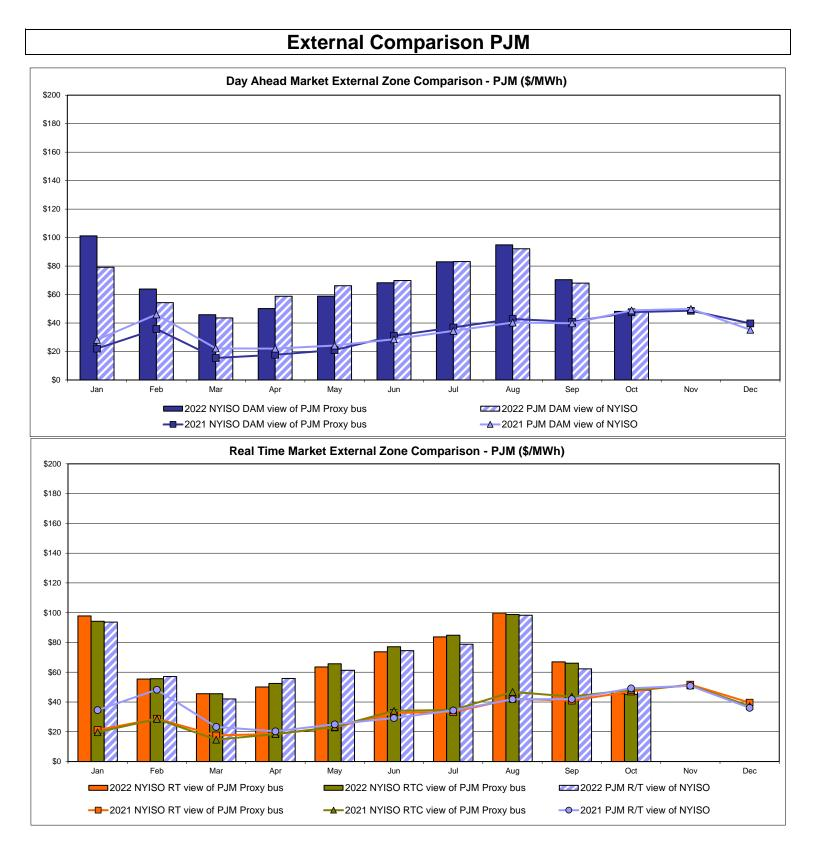
Market Mitigation and Analysis Prepared:11/9/2022 2:14 PM



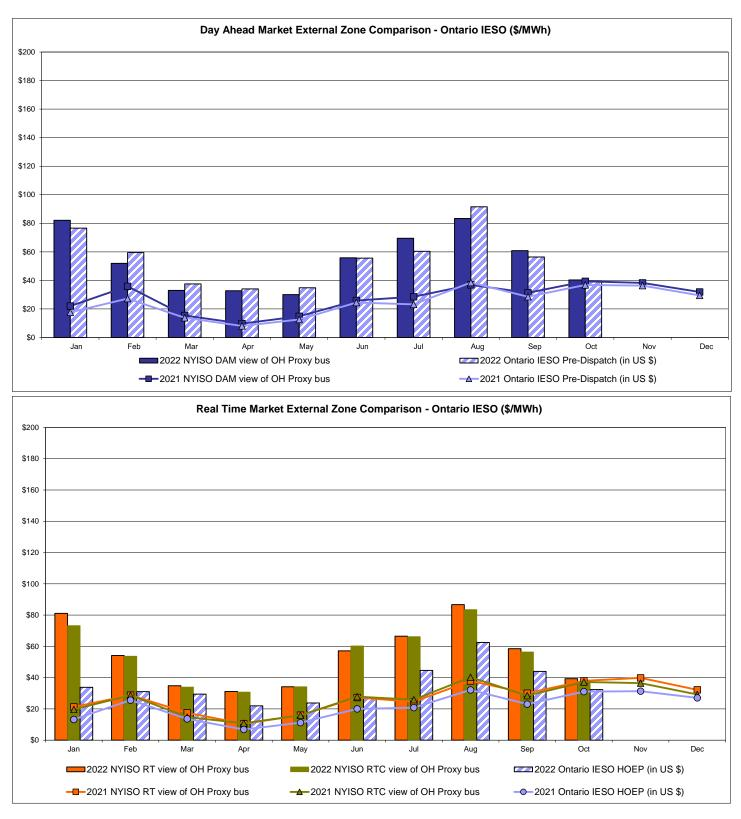




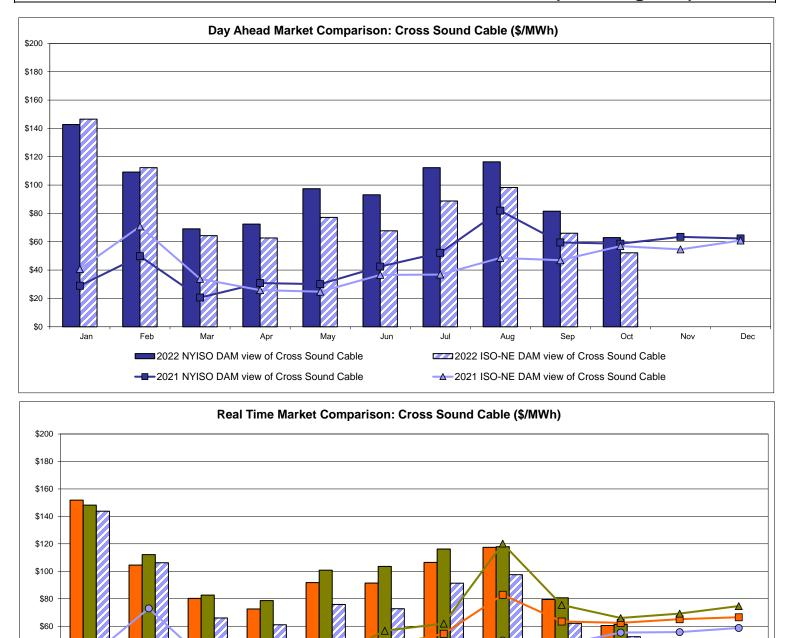
Real Time Market External Zone Comparison: ISO-NE (\$/MWh)



### **External Comparison Ontario IESO**



Notes: Exchange factor used for October 2022 was 0.730513551026371 to US HOEP: Hourly Ontario Energy Price Pre-Dispatch: Projected Energy Price



### **External Controllable Line: Cross Sound Cable (New England)**

Note:

\$40

\$20

\$0

Jan

ISO-NE Forecast is an advisory posting @ 18:00 day before.

2022 NYISO RT view of Cross Sound Cable

-D-2021 NYISO RT view of Cross Sound Cable

Feb

The DAM and R/T prices at the Shorham 13899 interface are used for ISO-NE.

Mar

Apr

May

The DAM and R/T prices at the CSC interface are used for NYISO.

Jun

Jul

Aug

2022 NYISO RTC view of Cross Sound Cable Z022 ISO-NE R/T view of Cross Sound Cable

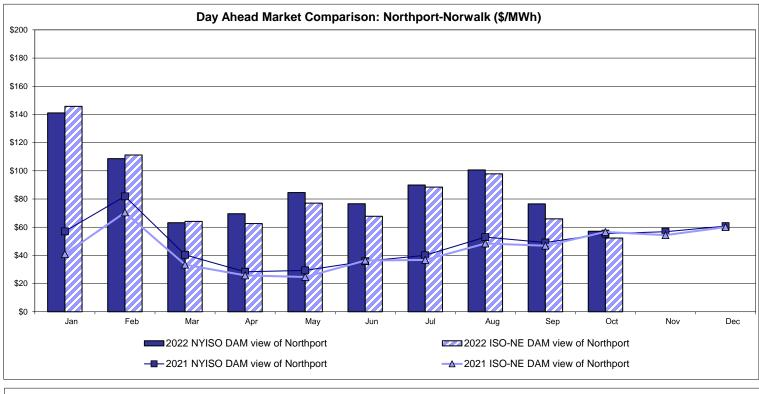
-2021 NYISO RTC view of Cross Sound Cable -0-2021 ISO-NE R/T view of Cross Sound Cable

Sep

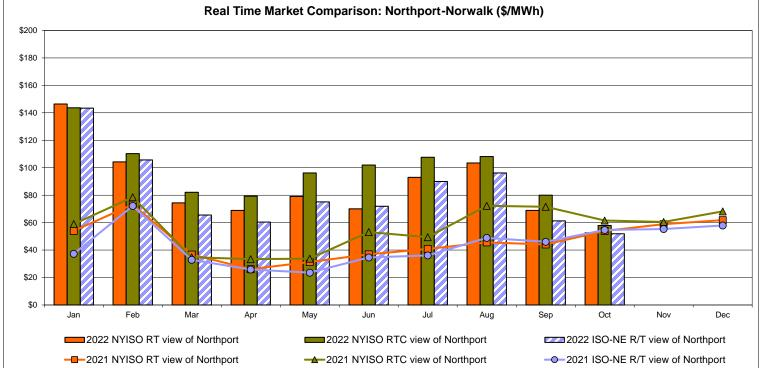
Oct

Nov

Dec



## External Controllable Line: Northport - Norwalk (New England)

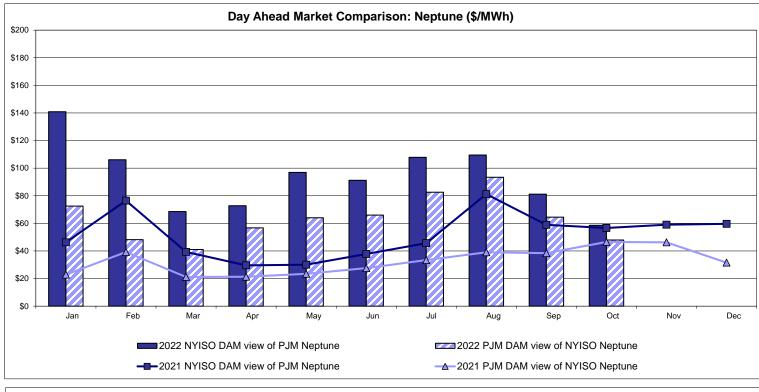


#### Note:

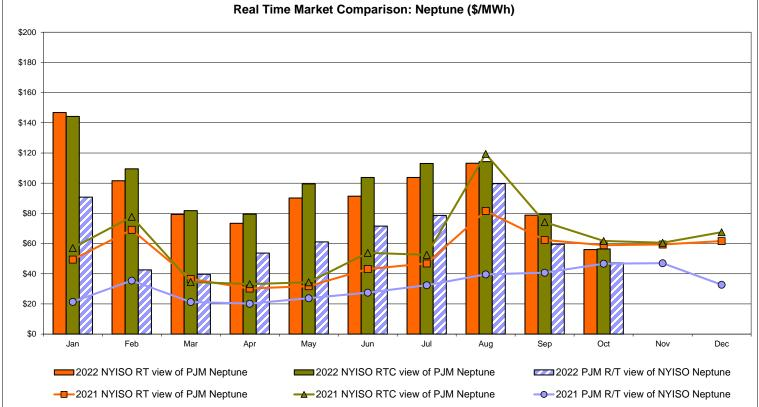
ISO-NE Forecast is an advisory posting @ 18:00 day before.

The DAM and R/T prices at the Northport 138 interface are used for ISO-NE.

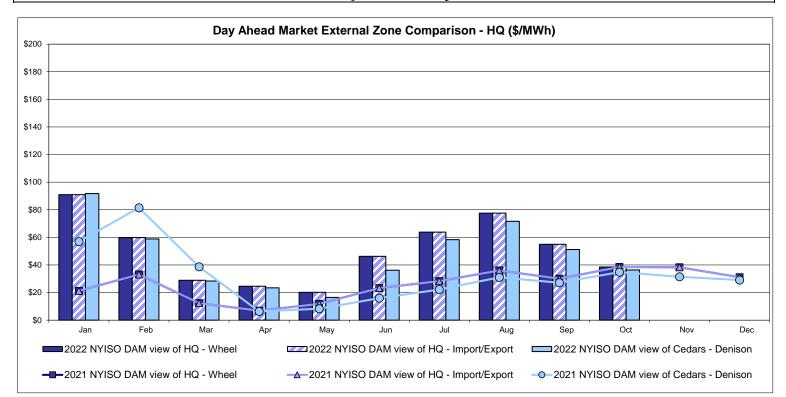
The DAM and R/T prices at the 1385 interface are used for NYISO.

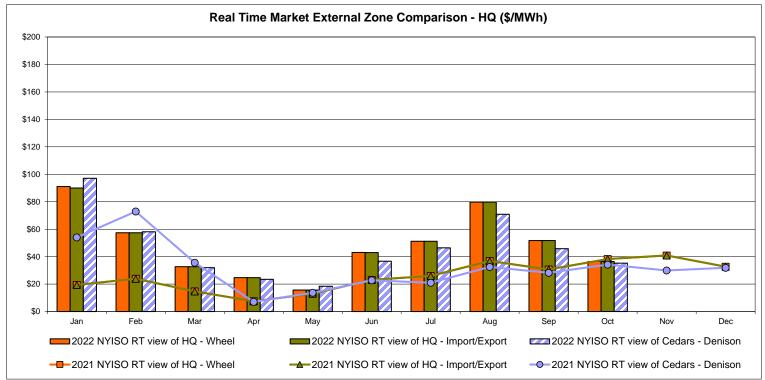


## External Controllable Line: Neptune (PJM)



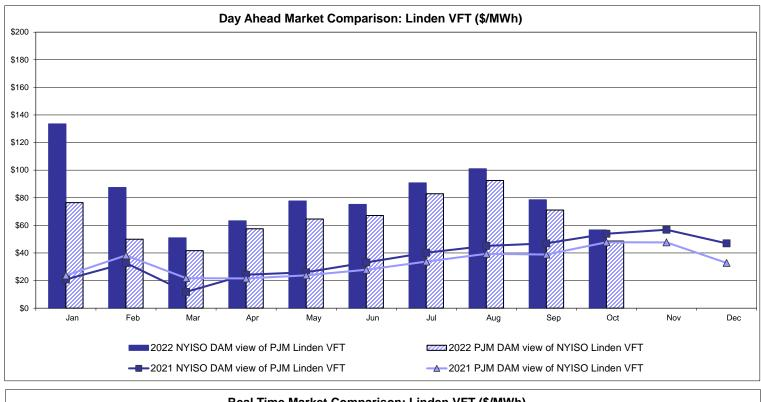
## **External Comparison Hydro-Quebec**



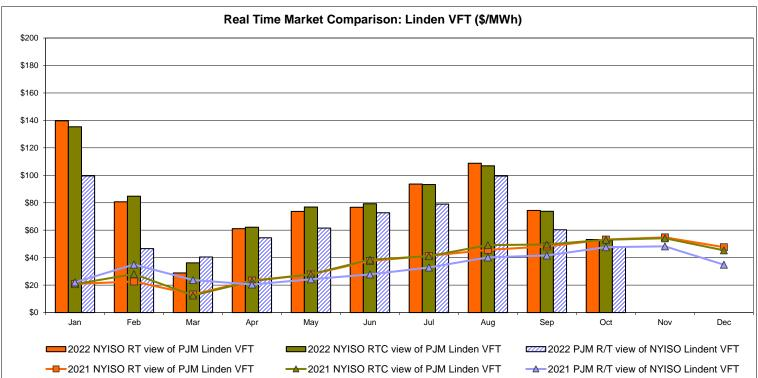


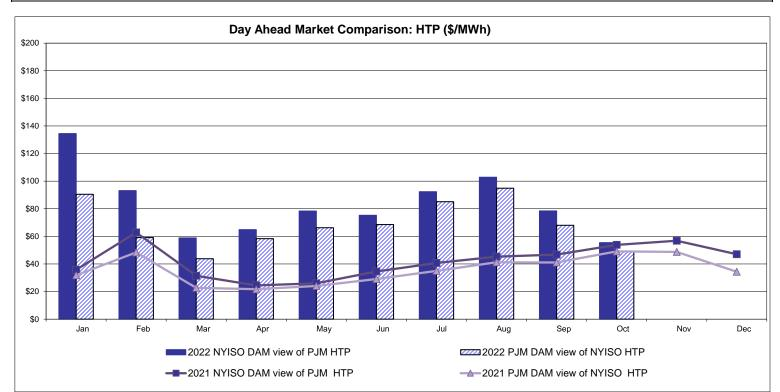
Note:

Hydro-Quebec Prices are unavailable.

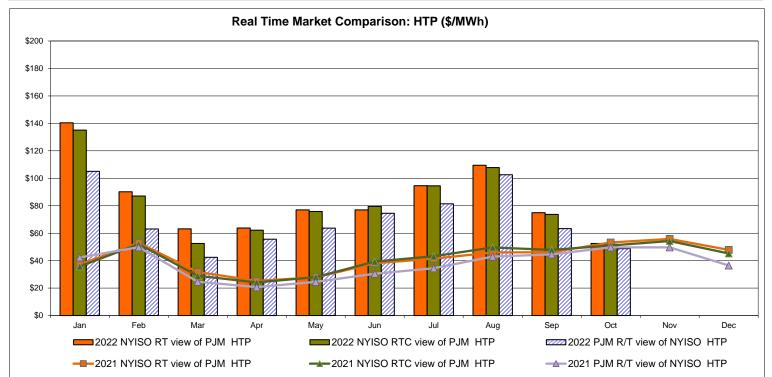


## External Controllable Line: Linden VFT (PJM)





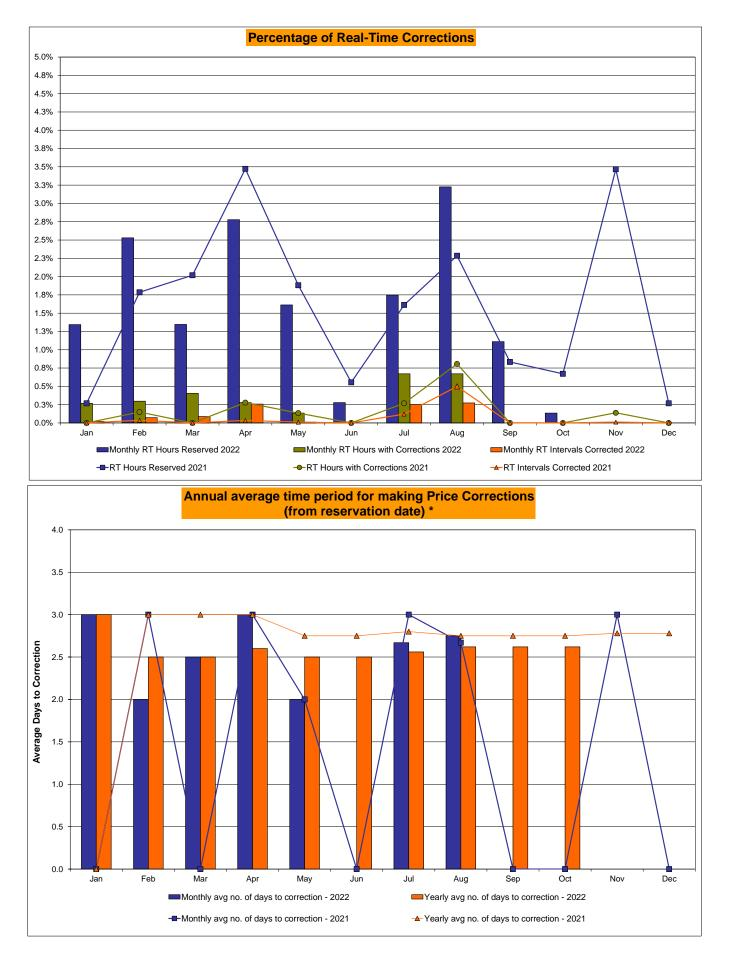
## External Controllable Line: Hudson (PJM)



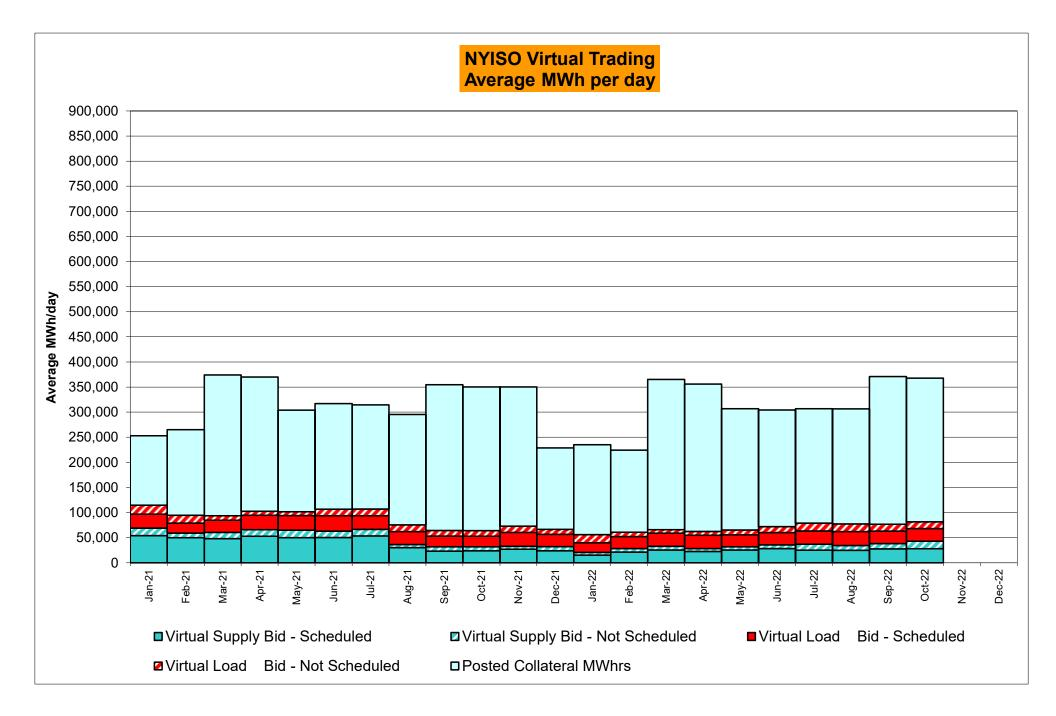
<u>2022</u>		<u>January</u>	<b>February</b>	March	<u>April</u>	<u>May</u>	<u>June</u>	July	<u>August</u>	September	October	<u>November</u>	December
Hour Corrections													
Number of hours with corrections	in the month	2	2	3	2	1	0	5	5	0	0		
Number of hours	in the month	744	672	743	720	744	720	744	744	720	744		
% of hours with corrections	in the month	0.27%	0.30%	0.40%	0.28%	0.13%	0.00%	0.67%	0.67%	0.00%	0.00%		
% of hours with corrections	year-to-date	0.27%	0.28%	0.32%	0.31%	0.28%	0.23%	0.29%	0.34%	0.31%	0.27%		
Interval Corrections													
Number of intervals corrected	in the month	2	6	8	23	1	0	23	25	0	0		
Number of intervals	in the month	9,258	8,338	9,118	8,908	9,181	8,864	9,140	9,145	8,825	9,097		
% of intervals corrected	in the month	0.02%	0.07%	0.09%	0.26%	0.01%	0.00%	0.25%	0.27%	0.00%	0.00%		
% of intervals corrected	vear-to-date	0.02%	0.05%	0.06%	0.11%	0.09%	0.07%	0.10%	0.12%	0.11%	0.10%		
Hours Reserved													
Number of hours reserved	in the month	10	17	10	20	12	2	13	24	8	1		
Number of hours	in the month	744	672	743	720	744	720	744	744	720	744		
% of hours reserved	in the month	1.34%	2.53%	1.35%	2.78%	1.61%	0.28%	1.75%	3.23%	1.11%	0.13%		
% of hours reserved	year-to-date	1.34%	1.91%	1.71%	1.98%	1.90%	1.63%	1.65%	1.85%	1.77%	1.60%		
Davs to Correction *	year-io-uale	1.34 %	1.9170	1.7170	1.90%	1.90%	1.03%	1.05%	1.00%	1.7770	1.00%		
	in the month	3.00	2.00	2.50	3.00	2.00	0.00	2.67	2.75	0.00	0.00		
Avg. number of days to correction		3.00	2.50	2.50	3.00 2.60	2.00	2.50	2.67	2.75	2.62	2.62		
Avg. number of days to correction Days Without Corrections	year-to-date	3.00	2.50	2.50	2.00	2.50	2.50	2.30	2.02	2.02	2.02		
	in the month	30	27	29	29	30	30	28	27	30	31		
Days without corrections			27 57	29 86				-					
Days without corrections	year-to-date	30	57	80	115	145	175	203	230	260	291		
<u>2021</u>		January	February	March	April	May	June	July	August	September	October	November	December
2021 Hour Corrections		<u>January</u>	February	March	<u>April</u>	<u>May</u>	<u>June</u>	<u>July</u>	<u>August</u>	<u>September</u>	<u>October</u>	<u>November</u>	<u>December</u>
	in the month	<u>January</u> 0	<u>February</u> 1	<u>March</u> 0	<u>April</u> 2	<u>May</u> 1	<u>June</u> 0	<u>July</u> 2	<u>August</u> 6	<u>September</u> 0	<u>October</u> 0	<u>November</u> 1	<u>December</u> 0
Hour Corrections Number of hours with corrections	in the month in the month	0	1	0	2	1	0	2	6	0	0	1	0
Hour Corrections													
Hour Corrections Number of hours with corrections Number of hours % of hours with corrections	in the month in the month	0 744 0.00%	1 672 0.15%	0 743 0.00%	2 720 0.28%	1 744 0.13%	0 720 0.00%	2 744 0.27%	6 744 0.81%	0 720 0.00%	0 744 0.00%	1 721 0.14%	0 744 0.00%
Hour Corrections Number of hours with corrections Number of hours % of hours with corrections % of hours with corrections	in the month	0 744	1 672	0 743	2 720	 1 744	0 720	2 744	6 744	0 720	0 744	1 721	0 744
Hour Corrections Number of hours with corrections Number of hours % of hours with corrections % of hours with corrections Interval Corrections	in the month in the month year-to-date	0 744 0.00% 0.00%	1 672 0.15% 0.07%	0 743 0.00% 0.05%	2 720 0.28% 0.10%	1 744 0.13% 0.11%	0 720 0.00% 0.09%	2 744 0.27% 0.12%	6 744 0.81% 0.21%	0 720 0.00% 0.18%	0 744 0.00% 0.16%	1 721 0.14%	0 744 0.00% 0.15%
Hour Corrections Number of hours with corrections Number of hours % of hours with corrections % of hours with corrections Interval Corrections Number of intervals corrected	in the month in the month year-to-date in the month	0 744 0.00% 0.00%	1 672 0.15% 0.07%	0 743 0.00% 0.05% 0	2 720 0.28% 0.10%	1 744 0.13% 0.11%	0 720 0.00% 0.09%	2 744 0.27% 0.12% 11	6 744 0.81% <u>0.21%</u> 45	0 720 0.00% 0.18%	0 744 0.00% <u>0.16%</u> 0	1 721 0.14% <u>0.16%</u> 1	0 744 0.00% <u>0.15%</u> 0
Hour Corrections Number of hours with corrections Number of hours % of hours with corrections % of hours with corrections Interval Corrections Number of intervals corrected Number of intervals	in the month in the month year-to-date in the month in the month	0 744 0.00% 0.00% 0 9,095	1 672 0.15% <u>0.07%</u> 3 8,236	0 743 0.00% 0.05% 0 9,100	2 720 0.28% 0.10% 3 8,827	1 744 0.13% <u>0.11%</u> 1 9,157	0 720 0.00% 0.09% 0 8,813	2 744 0.27% 0.12% 11 9,084	6 744 0.81% <u>0.21%</u> 45 9,024	0 720 0.00% 0.18% 0 8,783	0 744 0.00% <u>0.16%</u> 0 9,133	1 721 0.14% 0.16% 1 8,802	0 744 0.00% 0.15% 0 9,063
Hour Corrections         Number of hours with corrections         Number of hours         % of hours with corrections         % of hours with corrections         Interval Corrections         Number of intervals corrected         Number of intervals         % of intervals corrected	in the month in the month year-to-date in the month in the month in the month	0 744 0.00% <u>0.00%</u> 0 9,095 0.00%	1 672 0.15% 0.07% 3 8,236 0.04%	0 743 0.00% 0.05% 0 9,100 0.00%	2 720 0.28% 0.10% 3 8,827 0.03%	1 744 0.13% <u>0.11%</u> 1 9,157 0.01%	0 720 0.00% 0.09% 0 8,813 0.00%	2 744 0.27% 0.12% 11 9,084 0.12%	6 744 0.81% 0.21% 45 9,024 0.50%	0 720 0.00% 0.18% 0 8,783 0.00%	0 744 0.00% 0.16% 0 9,133 0.00%	1 721 0.14% 0.16% 1 8,802 0.01%	0 744 0.00% 0.15% 9,063 0.00%
Hour Corrections         Number of hours with corrections         Number of hours         % of hours with corrections         % of hours with corrections         Interval Corrections         Number of intervals corrected         Number of intervals corrected         % of intervals corrected         % of intervals corrected         % of intervals corrected	in the month in the month year-to-date in the month in the month	0 744 0.00% 0.00% 0 9,095	1 672 0.15% <u>0.07%</u> 3 8,236	0 743 0.00% 0.05% 0 9,100	2 720 0.28% 0.10% 3 8,827	1 744 0.13% <u>0.11%</u> 1 9,157	0 720 0.00% 0.09% 0 8,813	2 744 0.27% 0.12% 11 9,084	6 744 0.81% 0.21% 45 9,024	0 720 0.00% 0.18% 0 8,783	0 744 0.00% <u>0.16%</u> 0 9,133	1 721 0.14% 0.16% 1 8,802	0 744 0.00% 0.15% 0 9,063
Hour Corrections           Number of hours with corrections           Number of hours           % of hours with corrections           % of hours with corrections           Interval Corrections           Number of intervals corrected           Number of intervals           % of intervals corrected	in the month in the month year-to-date in the month in the month in the month year-to-date	0 744 0.00% 0.00% 0 9,095 0.00% 0.00%	1 672 0.15% 0.07% 3 8,236 0.04% 0.02%	0 743 0.00% 0.05% 0 9,100 0.00% 0.01%	2 720 0.28% 0.10% 3 8,827 0.03% 0.02%	1 744 0.13% 0.11% 1 9,157 0.01% 0.02%	0 720 0.00% 0.09% 0 8,813 0.00% 0.01%	2 744 0.27% 0.12% 11 9,084 0.12% 0.03%	6 744 0.81% 0.21% 45 9,024 0.50% 0.09%	0 720 0.00% 0.18% 0 8,783 0.00% 0.08%	0 744 0.00% 0.16% 0 9,133 0.00% 0.07%	1 721 0.14% 0.16% 1 8,802 0.01% 0.07%	0 744 0.00% 0.15% 0 9,063 0.00% 0.06%
Hour Corrections           Number of hours with corrections           Number of hours           % of hours with corrections           % of hours with corrections           Interval Corrections           Number of intervals corrected           Number of intervals           % of intervals corrected           Mumber of hours reserved	in the month in the month year-to-date in the month in the month year-to-date in the month	0 744 0.00% 0.00% 9,095 0.00% 0.00% 2	1 672 0.15% 0.07% 3 8,236 0.04% 0.02% 12	0 743 0.00% 0.05% 0 9,100 0.00% 0.01% 15	2 720 0.28% 0.10% 3 8,827 0.03% 0.02% 25	1 744 0.13% 0.11% 1 9,157 0.01% 0.02% 14	0 720 0.00% 0.09% 0 8,813 0.00% 0.01% 4	2 744 0.27% 0.12% 11 9,084 0.12% 0.03% 12	6 744 0.81% 0.21% 45 9,024 0.50% 0.09% 17	0 720 0.00% 0.18% 0 8,783 0.00% 0.08% 6	0 744 0.00% 0.16% 0 9,133 0.00% 0.07% 5	1 721 0.14% 0.16% 1 8,802 0.01% 0.07% 25	0 744 0.00% 0.15% 0 9,063 0.00% 0.06% 2
Hour Corrections           Number of hours with corrections           Number of hours           % of hours with corrections           % of hours with corrections           Interval Corrections           Number of intervals corrected           Number of intervals           % of intervals corrected           % of intervals corrected           % of intervals corrected           % of intervals corrected           Mumber of hours reserved           Number of hours reserved	in the month in the month year-to-date in the month in the month year-to-date in the month in the month	0 744 0.00% 0.00% 9,095 0.00% 0.00% 2 744	1 672 0.15% 0.07% 3 8,236 0.04% 0.02% 12 672	0 743 0.00% 0.05% 0 9,100 0.00% 0.01% 15 743	2 720 0.28% 0.10% 3 8,827 0.03% 0.02% 25 720	1 744 0.13% 0.11% 1 9,157 0.01% 0.02% 14 744	0 720 0.00% 0.09% 0 8,813 0.00% 0.01% 4 720	2 744 0.27% 0.12% 11 9,084 0.12% 0.03% 12 744	6 744 0.81% 0.21% 45 9,024 0.50% 0.09% 17 744	0 720 0.00% 0.18% 0 8,783 0.00% 0.08% 6 720	0 744 0.00% 0.16% 0 9,133 0.00% 0.07% 5 744	1 721 0.14% 0.16% 1 8,802 0.01% 0.07% 25 721	0 744 0.00% 0.15% 0 9,063 0.00% 0.06% 2 744
Hour Corrections           Number of hours with corrections           Number of hours           % of hours with corrections           % of hours with corrections           Interval Corrections           Number of intervals corrected           Number of intervals           % of intervals corrected           Mumber of hours reserved	in the month in the month year-to-date in the month in the month year-to-date in the month	0 744 0.00% 0.00% 9,095 0.00% 0.00% 2	1 672 0.15% 0.07% 3 8,236 0.04% 0.02% 12	0 743 0.00% 0.05% 0 9,100 0.00% 0.01% 15	2 720 0.28% 0.10% 3 8,827 0.03% 0.02% 25	1 744 0.13% 0.11% 1 9,157 0.01% 0.02% 14	0 720 0.00% 0.09% 0 8,813 0.00% 0.01% 4	2 744 0.27% 0.12% 11 9,084 0.12% 0.03% 12	6 744 0.81% 0.21% 45 9,024 0.50% 0.09% 17	0 720 0.00% 0.18% 0 8,783 0.00% 0.08% 6	0 744 0.00% 0.16% 0 9,133 0.00% 0.07% 5	1 721 0.14% 0.16% 1 8,802 0.01% 0.07% 25	0 744 0.00% 0.15% 0 9,063 0.00% 0.06% 2
Hour Corrections         Number of hours with corrections         Number of hours with corrections         % of hours with corrections         Mumber of hours with corrections         Interval Corrections         Number of intervals corrected         Number of intervals corrected         % of intervals corrected         % of intervals corrected         % of intervals corrected         Mumber of hours reserved         Number of hours reserved         % of hours reserved         % of hours reserved         % of hours reserved	in the month in the month year-to-date in the month in the month year-to-date in the month in the month	0 744 0.00% 0.00% 9,095 0.00% 0.00% 2 744	1 672 0.15% 0.07% 3 8,236 0.04% 0.02% 12 672	0 743 0.00% 0.05% 0 9,100 0.00% 0.01% 15 743	2 720 0.28% 0.10% 3 8,827 0.03% 0.02% 25 720	1 744 0.13% 0.11% 1 9,157 0.01% 0.02% 14 744	0 720 0.00% 0.09% 0 8,813 0.00% 0.01% 4 720	2 744 0.27% 0.12% 11 9,084 0.12% 0.03% 12 744	6 744 0.81% 0.21% 45 9,024 0.50% 0.09% 17 744	0 720 0.00% 0.18% 0 8,783 0.00% 0.08% 6 720	0 744 0.00% 0.16% 0 9,133 0.00% 0.07% 5 744	1 721 0.14% 0.16% 1 8,802 0.01% 0.07% 25 721	0 744 0.00% 0.15% 0 9,063 0.00% 0.06% 2 744
Hour Corrections         Number of hours with corrections         Number of hours with corrections         % of hours with corrections         Mumber of intervals corrected         Number of intervals corrected         % of intervals corrected         % of intervals corrected         % of intervals corrected         % of intervals corrected         Mumber of hours reserved         Number of hours         % of intervals corrected	in the month in the month year-to-date in the month in the month year-to-date in the month in the month in the month in the month	0 744 0.00% 0.00% 9,095 0.00% 0.00% 2 744 0.27%	1 672 0.15% 0.07% 3 8,236 0.04% 0.02% 12 672 1.79%	0 743 0.00% 0.05% 0 9,100 0.00% 0.01% 15 743 2.02%	2 720 0.28% 0.10% 3 8,827 0.03% 0.02% 25 720 3.47%	1 744 0.13% 0.11% 1 9,157 0.01% 0.02% 14 744 1.88%	0 720 0.00% 0.09% 0 8,813 0.00% 0.01% 4 720 0.56%	2 744 0.27% 0.12% 11 9,084 0.12% 0.03% 12 744 1.61%	6 744 0.81% 0.21% 45 9,024 0.50% 0.09% 17 744 2.28%	0 720 0.00% 0.18% 0 8,783 0.00% 0.08% 6 720 0.83%	0 744 0.00% 0.16% 9,133 0.00% 0.07% 5 744 0.67%	1 721 0.14% 0.16% 1 8,802 0.01% 0.07% 25 721 3.47%	0 744 0.00% 0.15% 0 9,063 0.00% 0.06% 2 744 0.27%
Hour Corrections         Number of hours with corrections         Number of hours with corrections         % of hours with corrections         Mumber of hours with corrections         Interval Corrections         Number of intervals corrected         Number of intervals corrected         % of intervals corrected         % of intervals corrected         % of intervals corrected         Mumber of hours reserved         Number of hours reserved         % of hours reserved         % of hours reserved         % of hours reserved	in the month in the month year-to-date in the month in the month year-to-date in the month in the month in the month in the month	0 744 0.00% 0.00% 9,095 0.00% 0.00% 2 744 0.27%	1 672 0.15% 0.07% 3 8,236 0.04% 0.02% 12 672 1.79%	0 743 0.00% 0.05% 0 9,100 0.00% 0.01% 15 743 2.02%	2 720 0.28% 0.10% 3 8,827 0.03% 0.02% 25 720 3.47%	1 744 0.13% 0.11% 1 9,157 0.01% 0.02% 14 744 1.88%	0 720 0.00% 0.09% 0 8,813 0.00% 0.01% 4 720 0.56%	2 744 0.27% 0.12% 11 9,084 0.12% 0.03% 12 744 1.61%	6 744 0.81% 0.21% 45 9,024 0.50% 0.09% 17 744 2.28%	0 720 0.00% 0.18% 0 8,783 0.00% 0.08% 6 720 0.83%	0 744 0.00% 0.16% 9,133 0.00% 0.07% 5 744 0.67%	1 721 0.14% 0.16% 1 8,802 0.01% 0.07% 25 721 3.47%	0 744 0.00% 0.15% 0 9,063 0.00% 0.06% 2 744 0.27%
Hour Corrections         Number of hours with corrections         Number of hours with corrections         % of hours with corrections         Interval Corrections         Number of intervals corrected         Number of intervals corrected         % of intervals corrected         % of intervals corrected         % of intervals corrected         Mumber of hours reserved         Number of hours reserved         Number of hours reserved         % of hours reserved	in the month in the month year-to-date in the month in the month year-to-date in the month in the month in the month year-to-date	0 744 0.00% 0.00% 0 9,095 0.00% 0.00% 2 744 0.27% 0.27%	1 672 0.15% 0.07% 3 8,236 0.04% 0.02% 12 672 1.79% 0.99%	0 743 0.00% 0.05% 0 9,100 0.00% 0.01% 15 743 2.02% 1.34%	2 720 0.28% 0.10% 3 8,827 0.03% 0.02% 25 720 3.47% 1.88%	1 744 0.13% 0.11% 1 9,157 0.01% 0.02% 14 744 1.88% 1.88%	0 720 0.00% 0.09% 0 8,813 0.00% 0.01% 4 720 0.56% 1.66%	2 744 0.27% 0.12% 11 9,084 0.12% 0.03% 12 744 1.61% 1.65%	6 744 0.81% 0.21% 45 9,024 0.50% 0.09% 17 744 2.28% 1.73%	0 720 0.00% 0.18% 0 8,783 0.00% 0.08% 6 720 0.83% 1.63%	0 744 0.00% 0.16% 0 9,133 0.00% 0.07% 5 744 0.67% 1.54%	1 721 0.14% 0.16% 1 8,802 0.01% 0.07% 25 721 3.47% 1.71%	0 744 0.00% 0.15% 0 9,063 0.00% 0.06% 2 744 0.27% 1.59%
Hour Corrections           Number of hours with corrections           Number of hours           % of hours with corrections           % of hours with corrections           Interval Corrections           Number of intervals corrected           Number of intervals corrected           % of intervals corrected           % of intervals corrected           % of intervals corrected           Mumber of hours reserved           Number of hours reserved           % of hours reserved	in the month in the month year-to-date in the month in the month year-to-date in the month in the month in the month year-to-date in the month	0 744 0.00% 0.00% 0 9,095 0.00% 0.00% 2 744 0.27% 0.27% 0.00	1 672 0.15% 0.07% 3 8,236 0.04% 0.02% 12 672 1.79% 0.99% 3.00	0 743 0.00% 0.05% 0 9,100 0.00% 0.01% 15 743 2.02% 1.34% 0.00	2 720 0.28% 0.10% 3 8,827 0.03% 0.02% 25 720 3.47% 1.88% 3.00	1 744 0.13% 0.11% 1 9,157 0.01% 0.02% 14 744 1.88% 1.88% 2.00	0 720 0.00% 0.09% 0 8,813 0.00% 0.01% 4 720 0.56% 1.66% 0.00	2 744 0.27% 0.12% 11 9,084 0.12% 0.03% 12 744 1.61% 1.65% 3.00	6 744 0.81% 0.21% 45 9,024 0.50% 0.09% 17 744 2.28% 1.73% 2.67	0 720 0.00% 0.18% 0 8,783 0.00% 0.08% 6 720 0.83% 1.63% 0.00	0 744 0.00% 0.16% 0 9,133 0.00% 0.07% 5 744 0.67% 1.54% 0.00	1 721 0.14% 0.16% 1 8,802 0.01% 0.07% 25 721 3.47% 1.71% 3.00	0 744 0.00% 0.15% 0 9,063 0.00% 0.06% 2 744 0.27% 1.59% 0.00
Hour Corrections           Number of hours with corrections           Number of hours           % of hours with corrections           % of hours with corrections           Interval Corrections           Number of intervals corrected           Number of intervals corrected           % of intervals corrected           % of intervals corrected           % of intervals corrected           Mumber of hours reserved           Number of hours reserved           % of hours reserved	in the month in the month year-to-date in the month in the month year-to-date in the month in the month in the month year-to-date in the month	0 744 0.00% 0.00% 0 9,095 0.00% 0.00% 2 744 0.27% 0.27% 0.00	1 672 0.15% 0.07% 3 8,236 0.04% 0.02% 12 672 1.79% 0.99% 3.00	0 743 0.00% 0.05% 0 9,100 0.00% 0.01% 15 743 2.02% 1.34% 0.00	2 720 0.28% 0.10% 3 8,827 0.03% 0.02% 25 720 3.47% 1.88% 3.00	1 744 0.13% 0.11% 1 9,157 0.01% 0.02% 14 744 1.88% 1.88% 2.00	0 720 0.00% 0.09% 0 8,813 0.00% 0.01% 4 720 0.56% 1.66% 0.00	2 744 0.27% 0.12% 11 9,084 0.12% 0.03% 12 744 1.61% 1.65% 3.00	6 744 0.81% 0.21% 45 9,024 0.50% 0.09% 17 744 2.28% 1.73% 2.67	0 720 0.00% 0.18% 0 8,783 0.00% 0.08% 6 720 0.83% 1.63% 0.00	0 744 0.00% 0.16% 0 9,133 0.00% 0.07% 5 744 0.67% 1.54% 0.00	1 721 0.14% 0.16% 1 8,802 0.01% 0.07% 25 721 3.47% 1.71% 3.00	0 744 0.00% 0.15% 0 9,063 0.00% 0.06% 2 744 0.27% 1.59% 0.00
Hour Corrections           Number of hours with corrections           Number of hours           % of hours with corrections           % of hours with corrections           Interval Corrections           Number of intervals corrected           Number of intervals corrected           % of intervals corrected           % of intervals corrected           % of intervals corrected           Mumber of hours reserved           Number of hours reserved           % of hours reserved           Days to Correction *           Avg. number of days to correction           Avg. number of days to correction           Days Without Corrections	in the month in the month year-to-date in the month in the month in the month year-to-date in the month in the month year-to-date in the month year-to-date	0 744 0.00% 0.00% 0 9,095 0.00% 0.00% 2 744 0.27% 0.27% 0.00 0.00	1 672 0.15% 0.07% 3 8,236 0.04% 0.02% 12 672 1.79% 0.99% 3.00 3.00	0 743 0.00% 0.05% 0 9,100 0.00% 0.01% 15 743 2.02% 1.34% 0.00 3.00	2 720 0.28% 0.10% 3 8,827 0.03% 0.02% 25 720 3.47% 1.88% 3.00 3.00 3.00	1 744 0.13% 0.11% 1 9,157 0.01% 0.02% 14 744 1.88% 1.88% 2.00 2.75	0 720 0.00% 0.09% 0 8,813 0.00% 0.01% 4 720 0.56% 1.66% 0.00 2.75	2 744 0.27% 0.12% 11 9,084 0.12% 0.03% 12 744 1.61% 1.65% 3.00 2.80	6 744 0.81% 0.21% 45 9,024 0.50% 0.09% 17 744 2.28% 1.73% 2.67 2.75	0 720 0.00% 0.18% 0 8,783 0.00% 0.08% 6 720 0.83% 1.63% 0.00 2.75	0 744 0.00% 0.16% 0 9,133 0.00% 0.07% 5 744 0.67% 1.54% 0.00 2.75	1 721 0.14% 0.16% 1 8,802 0.01% 0.07% 25 721 3.47% 1.71% 3.00 2.78	0 744 0.00% 0.15% 0 9,063 0.00% 0.06% 2 744 0.27% 1.59% 0.00 2.78

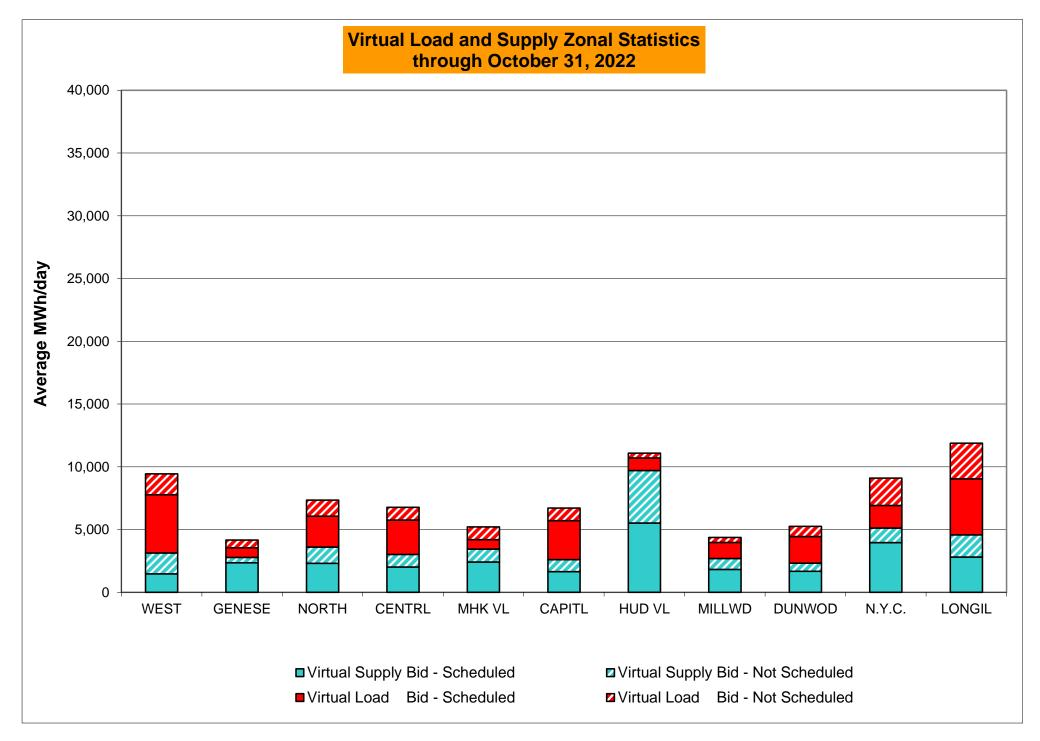
#### **NYISO Real Time Price Correction Statistics**

\*Calendar days from reservation date; for June 2018 forward, business days from market date



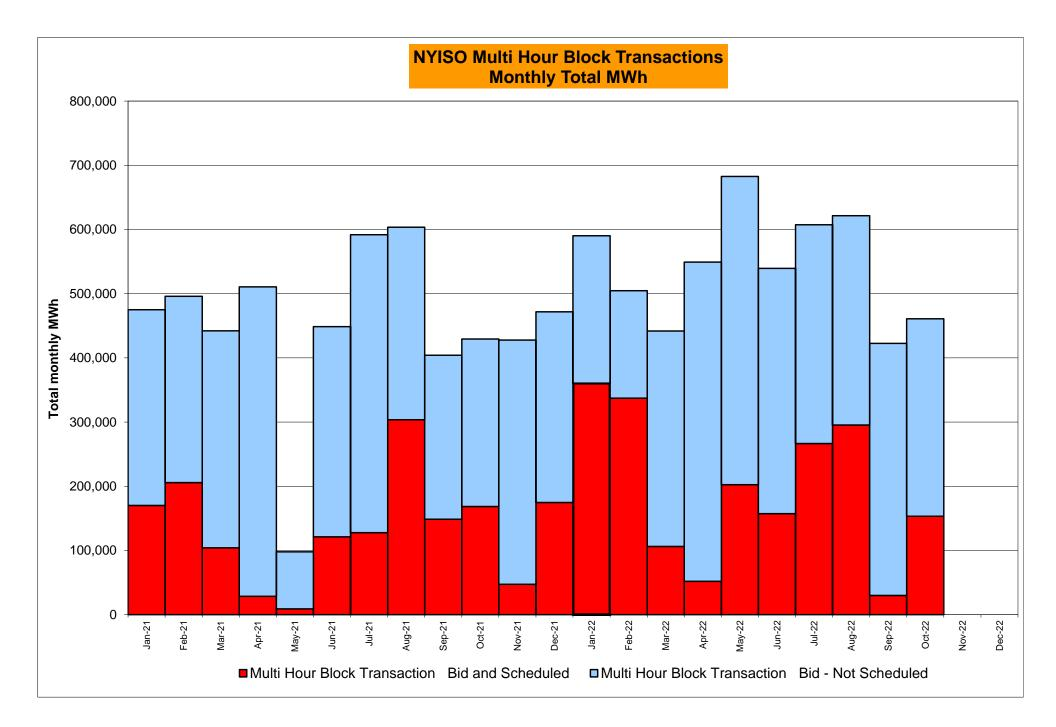
\*Calendar days from reservation date; for June 2018 forward, business days from market date

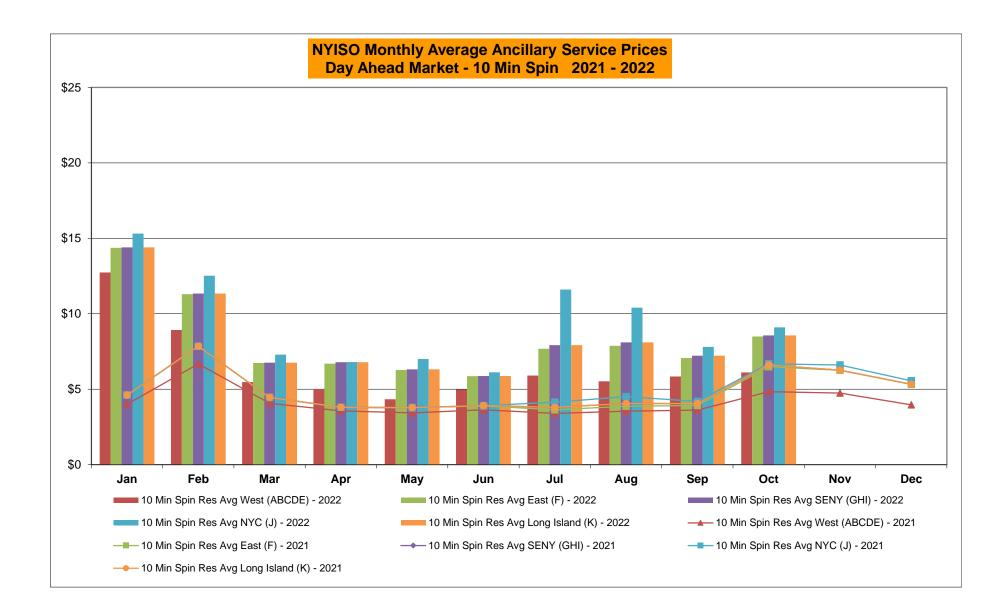


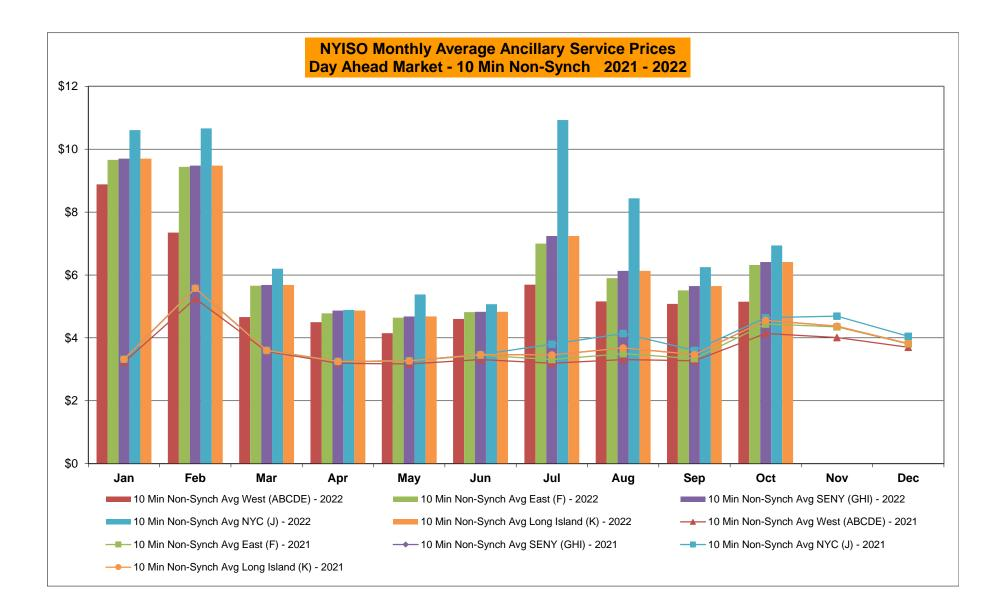


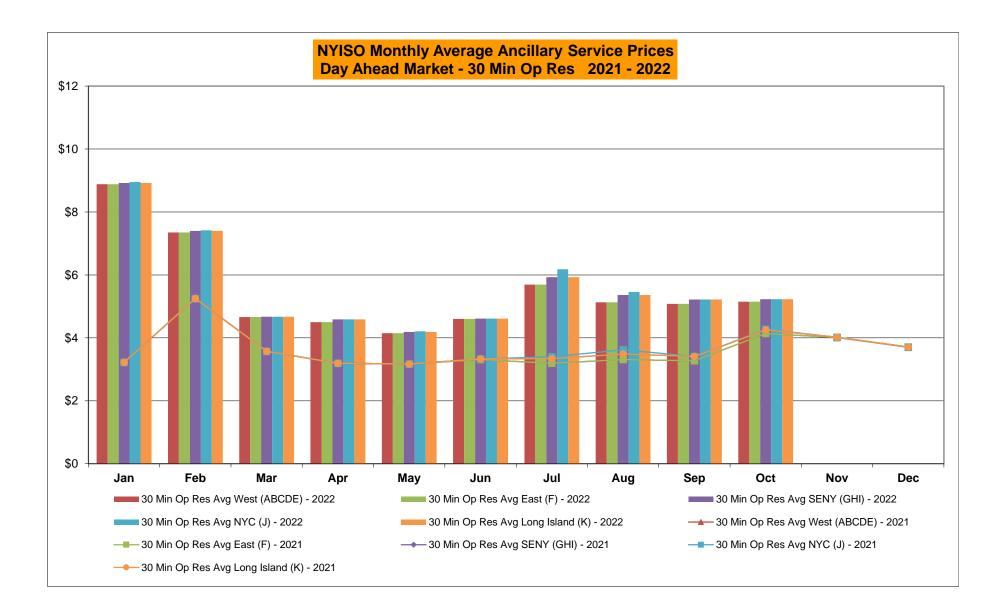
#### Virtual Load and Supply Zonal Statistics (Average MWh/day) - 2022

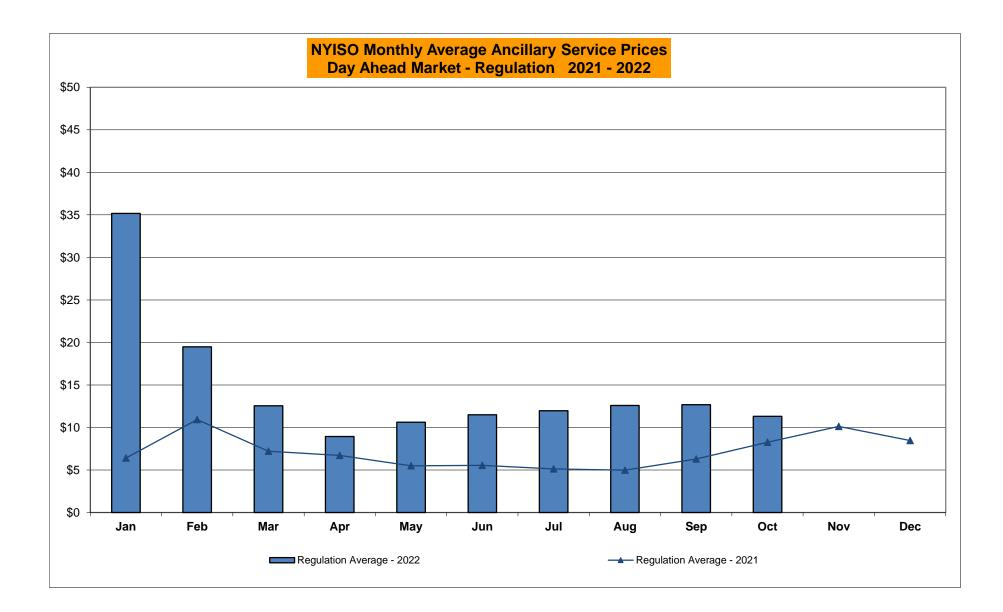
L		1		[													[	
		Virtual L	oad Bid	Virtual Su	upply Bid			Virtual I	_oad Bid	Virtual Su	Ipply Bid				Virtual L	oad Bid	Virtual Su	pply Bid
			Not		Not				Not		Not					Not		Not
Zone	Date	Scheduled	Scheduled	Scheduled	Scheduled	Zone	Date	Scheduled	Scheduled	Scheduled	Scheduled			Date	Scheduled	Scheduled	Scheduled	Scheduled
WEST	Jan-22		1,900	2,076	1,276	MHK VL	Jan-22	722	621	1,245	204	D	UNWOD	Jan-22	1,376	1,851	652	54
	Feb-22		1,170		908		Feb-22		386	1,518	349			Feb-22	1,696	1,004	1,218	86
1	Mar-22	3,702	830	2,480	526		Mar-22	2,263	131	1,506	371			Mar-22	1,427	954	1,944	68
	Apr-22		1,016	2,214	402		Apr-22	1,848	208	1,483	379			Apr-22	2,229	1,069	1,219	46
1	May-22		1,247	1,473	670		May-22	1,108	254	2,338	538			May-22	1,752	1,335	1,505	58
1	Jun-22		2,343	1,239	1,048		Jun-22	,	423	2,636	425			Jun-22	1,859	1,430	1,940	77
	Jul-22	4,521	2,537	1,837	945		Jul-22	316	824	2,895	547			Jul-22	2,607	2,043	1,316	491
	Aug-22 Sep-22	3,954 3,586	2,685 2,483	1,252 1,848	848 907		Aug-22 Sep-22	831 770	937	2,676 2,924	637 408			Aug-22 Sep-22	3,445 2,309	1,762 1,182	1,218 1,694	499 413
	Oct-22	4,649	2,463	1,646	1,659		Oct-22	770		2,924	1,023			Oct-22	2,309	806	1,694	646
	Nov-22		1,000	1,409	1,009		Nov-22	730	1,007	2,419	1,023			Nov-22	2,129	000	1,073	040
														Dec-22				
<b> </b>	Dec-22						Dec-22							Dec-22				
GENESE	Jan-22		464	1,058	319	CAPITL	Jan-22	2,536		749	695	N	I.Y.C.	Jan-22	2,341	3,279	1,155	349
	Feb-22	853	293	1,560	395		Feb-22		1,211	1,075	785			Feb-22	2,889	1,668	1,938	607
1	Mar-22	1,615	190		265		Mar-22	2,660	1,045	1,450	879			Mar-22	1,769	1,526	2,728	629
	Apr-22	1,226	244	1,415	354		Apr-22	1,761	610	2,274	843			Apr-22	1,341	1,172	2,530	492
1	May-22		302		636		May-22			2,609	669			May-22	2,215	1,517	2,425	405
1	Jun-22		542	2,426	453		Jun-22	1,856	697	2,784	832			Jun-22	3,113	1,786	2,501	613
	Jul-22	670	463	2,060	346		Jul-22	1,621	1,170	2,543	731			Jul-22	6,842	2,441	1,795	1,265
1	Aug-22		526		281		Aug-22		1,016	1,795	503			Aug-22	5,333	2,800	1,856	1,023
1	Sep-22 Oct-22	1,207 765	531 616	1,224 2,348	356 429		Sep-22 Oct-22	2,104 3.104	739	1,874 1,653	893 950			Sep-22 Oct-22	3,294 1,803	1,702 2,168	3,151 3,957	1,077 1,164
	Nov-22		010	2,340	429		Nov-22	- / -	1,000	1,055	950				1,603	2,100	3,957	1,104
	Dec-22						Dec-22						Nov-2 Dec-2	Dec-22				
	000 22						D00 22							DC0 22				
NORTH	Jan-22		469	1,778	643	HUD VL	Jan-22	1,062		3,738	1,083	L	ONGIL	Jan-22	4,217	2,685	601	241
	Feb-22	1,019	231	1,899	887		Feb-22	1,288	390	5,143	1,806			Feb-22	4,110	1,658	1,021	355
	Mar-22	1,192	148	2,020	699		Mar-22	960	308	7,017	2,760			Mar-22	5,091	1,935	1,581	408
	Apr-22		165		885		Apr-22		172	5,721	1,227			Apr-22	4,736	2,343	918	469
	May-22		233	1,889	1,039		May-22		300	5,637	889			May-22	3,361	2,766	2,045	554
	Jun-22	,	492		710		Jun-22		518	6,290	1,725			Jun-22	4,316	2,375	1,773	941
1	Jul-22	1,483	489		477		Jul-22	1,107	1,052	5,336	4,490			Jul-22	4,125	2,505	1,735	1,385
	Aug-22	797	609		964		Aug-22		680	5,271	2,379			Aug-22	4,724	2,386	2,090	1,218
1	Sep-22 Oct-22	1,585 2,458	613 1,274	2,564 2,311	1,027 1,297		Sep-22 Oct-22	1,250 1,006	596 376	6,145 5,523	2,671 4,181			Sep-22 Oct-22	5,125 4,471	2,515 2,842	1,787 2,810	1,257 1,761
	Nov-22		1,274	2,311	1,297		Nov-22		370	5,523	4,181			Nov-22	4,471	2,842	2,810	1,701
	Dec-22						Dec-22							Dec-22				
	D60-22						Dec-22							Dec-22				
CENTRL	Jan-22	1,317	1,284	1,104	364	MILLWD	Jan-22	1,104	654	867	262	N	IYISO	Jan-22	19,089	16,494	15,023	5,489
	Feb-22		499	1,780	409		Feb-22	1,805	462	1,367	312			Feb-22	23,629	8,972	21,545	6,898
	Mar-22		251	1,490	338		Mar-22	1,413	234	2,038	338			Mar-22	25,823	7,554	25,430	7,281
	Apr-22	4,837	390		307		Apr-22		172	1,257	309			Apr-22	26,526	7,560	22,626	5,713
1	May-22	2,265	267	1,845	543	_	May-22	2,011	277	1,628	269			May-22	24,099	9,366	25,500	6,269
	Jun-22		718	2,303	368	_	Jun-22	1,725	393	2,111	320 688			Jun-22 Jul-22	24,602	11,717	28,164	7,511
	Jul-22		1,071	2,051	464		Jul-22	2,248	909	1,315					26,648	15,506	24,870	11,830
	Aug-22 Sep-22	1,172 1,809	1,149 1,280	2,338 2,915	628 663		Aug-22 Sep-22	2,387 1,966	686 661	1,134 1,527	615 800			Aug-22 Sep-22	27,852 25,005	15,237 13,325	24,733 27,652	9,596 10,472
	Oct-22		1,280	2,915	999		Oct-22	1,966	387	1,527	800	———————————————————————————————————————		Oct-22	25,005	13,325	27,652	10,472
	Nov-22		1,023	2,011	539		Nov-22	1,200	307	1,029	003			Nov-22	20,170	13,130	20,004	14,971
1	Dec-22						Dec-22							Dec-22				

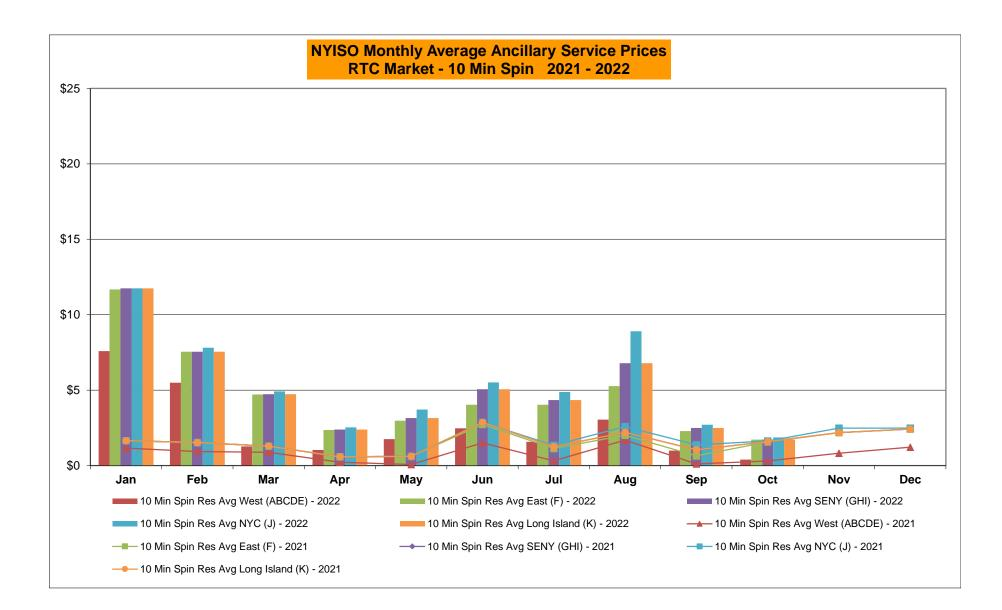


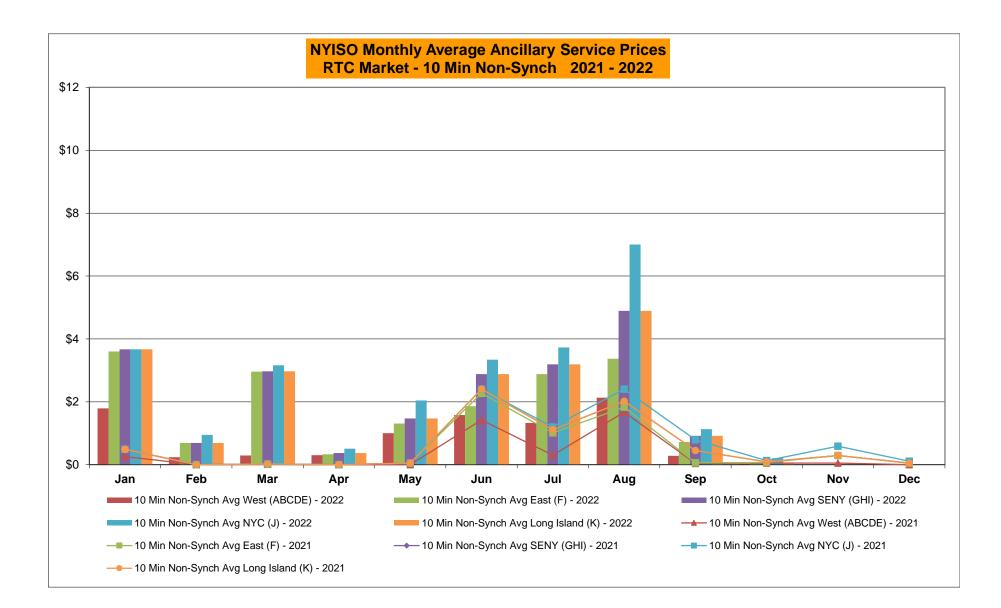


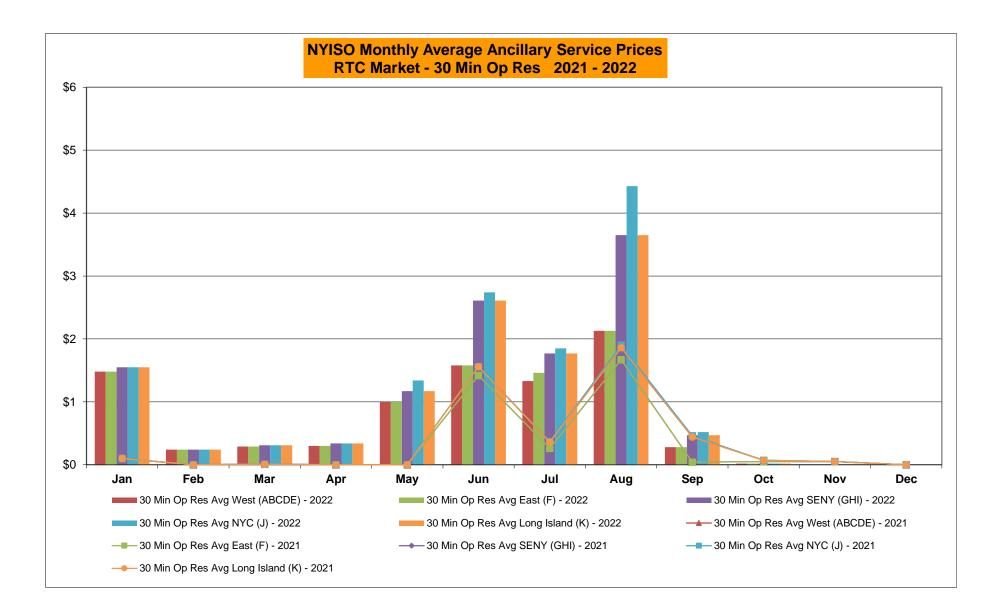


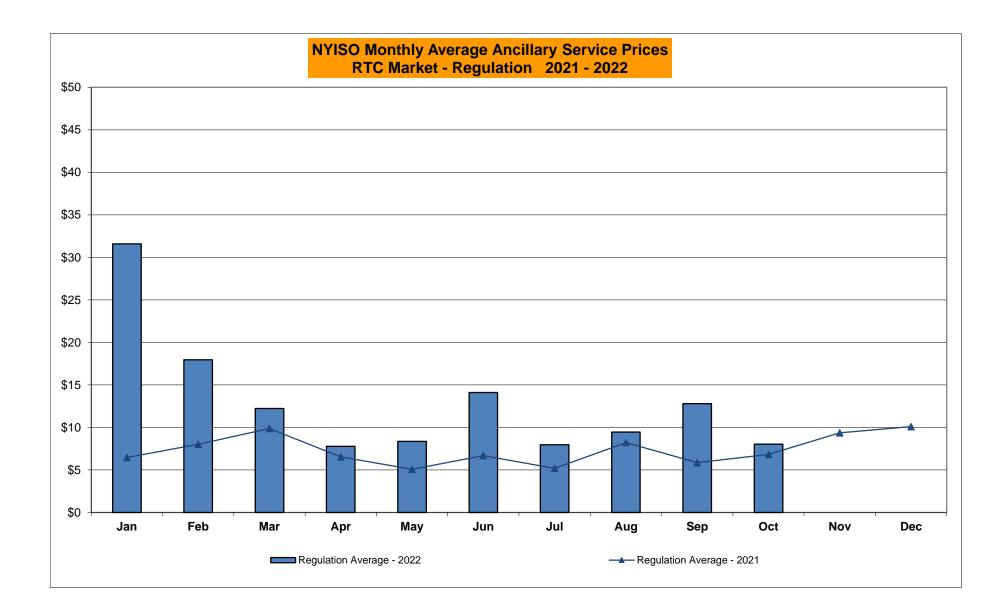


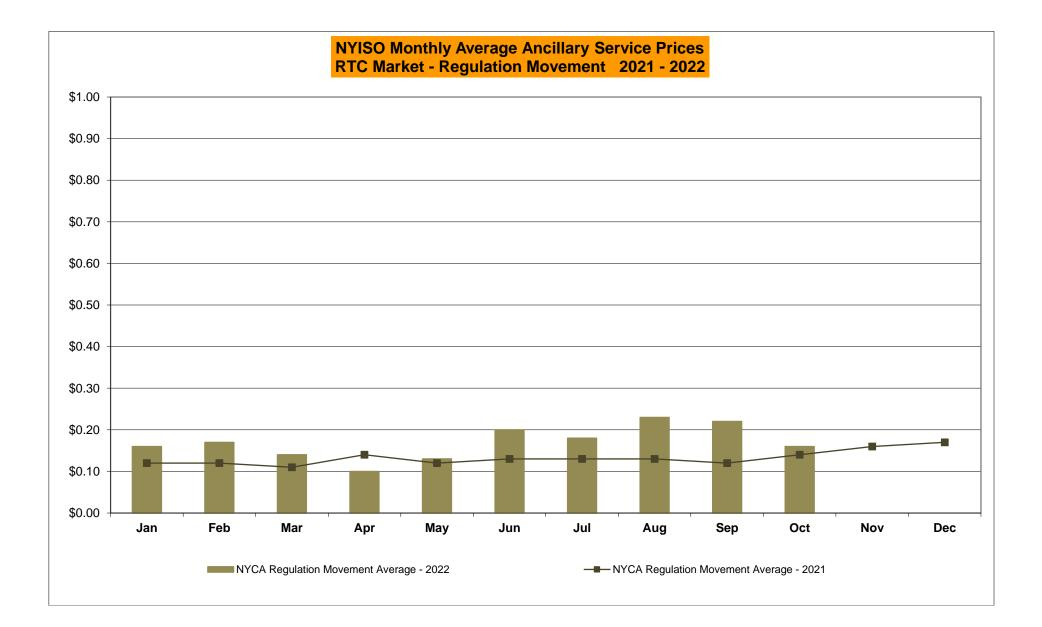


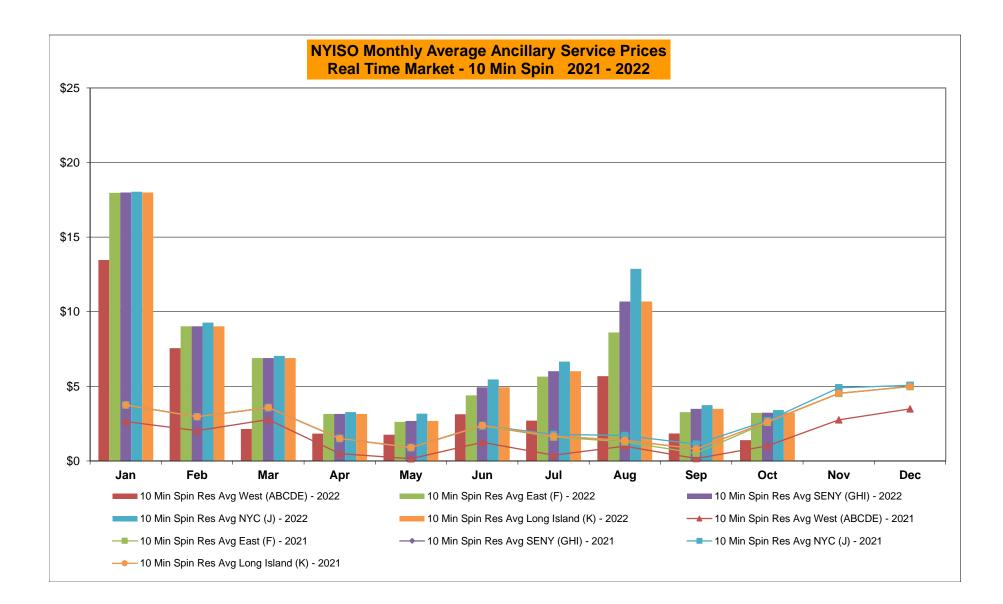


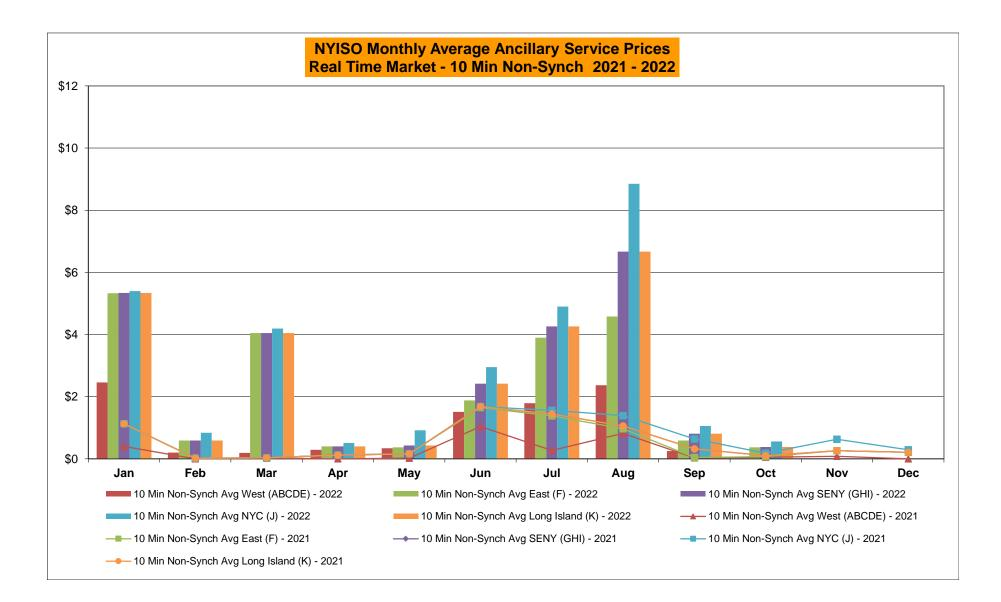


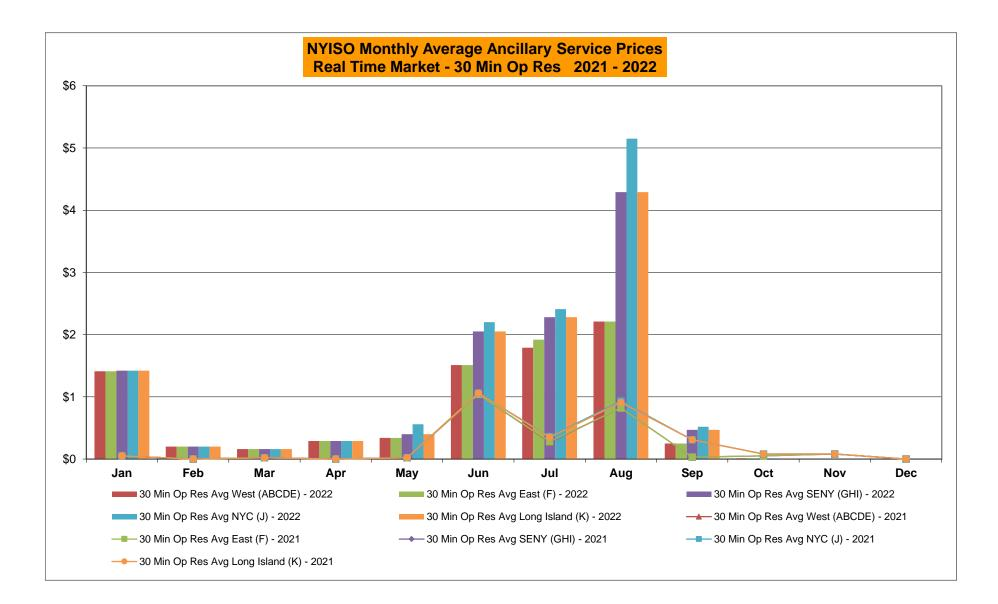


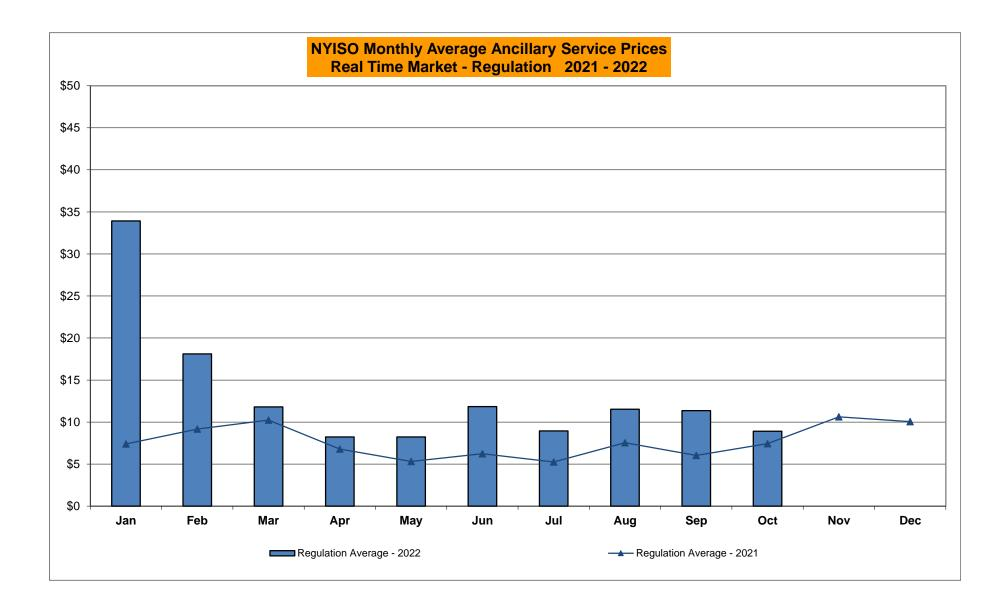


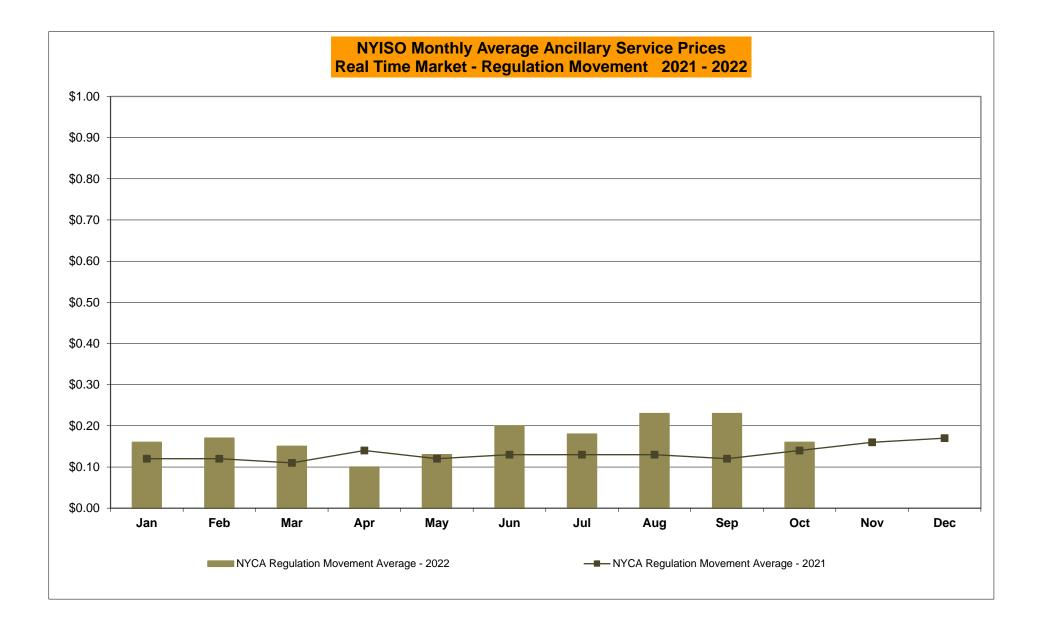












			,									
<u>2022</u>	<u>January</u>	February	March	<u>April</u>	May	<u>June</u>	<u>July</u>	<u>August</u>	<u>September</u>	October	November	December
Day Ahead Market												
10 Min Spin Long Island (K)	14.40	11.34	6.76	6.79	6.32	5.88	7.92	8.10	7.22	8.57		
10 Min Spin NYC (J)	15.32	12.52	7.29	6.80	7.01	6.12	11.61	10.41	7.81	9.10		
10 Min Spin SENY (GHI)	14.40	11.34	6.76	6.79	6.32	5.88	7.92	8.10	7.22	8.57		
10 Min Spin East (F)	14.37	11.30	6.74	6.70	6.28	5.87	7.68	7.88	7.07	8.49		
10 Min Spin West (ABCDE)	12.74	8.93	5.48	5.01	4.34	4.99	5.91	5.53	5.84	6.11		
10 Min Non Synch Long Island (K)	9.70	9.48	5.68	4.87	4.68	4.83	7.24	6.13	5.65	6.41		
10 Min Non Synch NYC (J)	10.61	10.66	6.20	4.89	5.38	5.07	10.93	8.44	6.25	6.94		
10 Min Non Synch SENY (GHI)	9.70	9.48	5.68	4.87	4.68	4.83	7.24	6.13	5.65	6.41		
10 Min Non Synch East (F)	9.66	9.44	5.66	4.78	4.64	4.82	7.00	5.90	5.51	6.32		
10 Min Non Synch West (ABCDE)	8.88	7.35	4.66	4.50	4.15	4.60	5.69	5.16	5.08	5.15		
30 Min Long Island (K)	8.92	7.40	4.67	4.59	4.19	4.61	5.93	5.36	5.22	5.23		
30 Min NYČ (J)	8.95	7.42	4.67	4.59	4.21	4.61	6.18	5.46	5.22	5.23		
30 Min SENY (GHI)	8.92	7.40	4.67	4.59	4.19	4.61	5.93	5.36	5.22	5.23		
30 Min East (F)	8.88	7.35	4.66	4.50	4.15	4.60	5.69	5.13	5.08	5.15		
30 Min West (ABCDE)	8.88	7.35	4.66	4.50	4.15	4.60	5.69	5.13	5.08	5.15		
Regulation	35.17	19.48	12.56	8.94	10.61	11.49	11.96	12.58	12.68	11.31		
<u>2021</u>	<u>January</u>	February	March	<u>April</u>	May	June	<u>July</u>	August	September	October	November	December
Day Ahead Market												
10 Min Spin Long Island (K)	4.61	7.85	4.46	3.80	3.78	3.91	3.80	4.06	4.05	6.61	6.27	5.33
10 Min Spin NYC (J)	4.68	8.01	4.46	3.81	3.80	4.38	4.14	4.51	4.19	6.69	6.60	5.56
10 Min Spin SENY (GHI)	4.61	7.85	4.46	3.80	3.78	3.91	3.80	4.06	4.05	6.61	6.27	5.33
10 Min Spin East (F)	4.61	7.85	4.46	3.80	3.78	3.89	3.64	3.87	3.92	6.49	6.26	5.32
10 Min Spin West (ABCDE)	4.01	6.68	4.07	3.56	3.43	3.64	3.40	3.54	3.62	4.84	4.75	3.97
10 Min Non Synch Long Island (K)	3.32	5.58	3.60	3.25	3.27	3.47	3.46	3.68	3.47	4.56	4.37	3.82
10 Min Non Synch NYC (J)	3.40	5.74	3.60	3.26	3.30	3.93	3.80	4.14	3.60	4.64	4.69	4.05
10 Min Non Synch SENY (GHI)	3.32	5.58	3.60	3.25	3.27	3.47	3.46	3.68	3.47	4.56	4.37	3.82
10 Min Non Synch East (F)	3.32	5.58	3.60	3.25	3.27	3.45	3.31	3.50	3.34	4.44	4.35	3.81
10 Min Non Synch West (ABCDE)	3.22	5.25	3.57	3.19	3.17	3.31	3.19	3.31	3.27	4.14	4.01	3.70
30 Min Long Island (K)	3.22	5.25	3.57	3.19	3.17	3.33	3.34	3.49	3.41	4.25	4.02	3.71
30 Min NYC (J)	3.23	5.25	3.57	3.19	3.18	3.53	3.40	3.62	3.41	4.27	4.02	3.71
30 Min SENY (GHI)	3.22	5.25	3.57	3.19	3.17	3.33	3.34	3.49	3.41	4.25	4.02	3.71
30 Min East (F)	3.22	5.25	3.57	3.19	3.17	3.31	3.19	3.31	3.27	4.14	4.01	3.70
30 Min West (ÁBCDE)	3.22	5.25	3.57	3.19	3.17	3.31	3.19	3.31	3.27	4.14	4.01	3.70
Regulation	6.40	10.93	7.21	6.72	5.50	5.55	5.13	4.98	6.29	8.27	10.13	8.47
-												

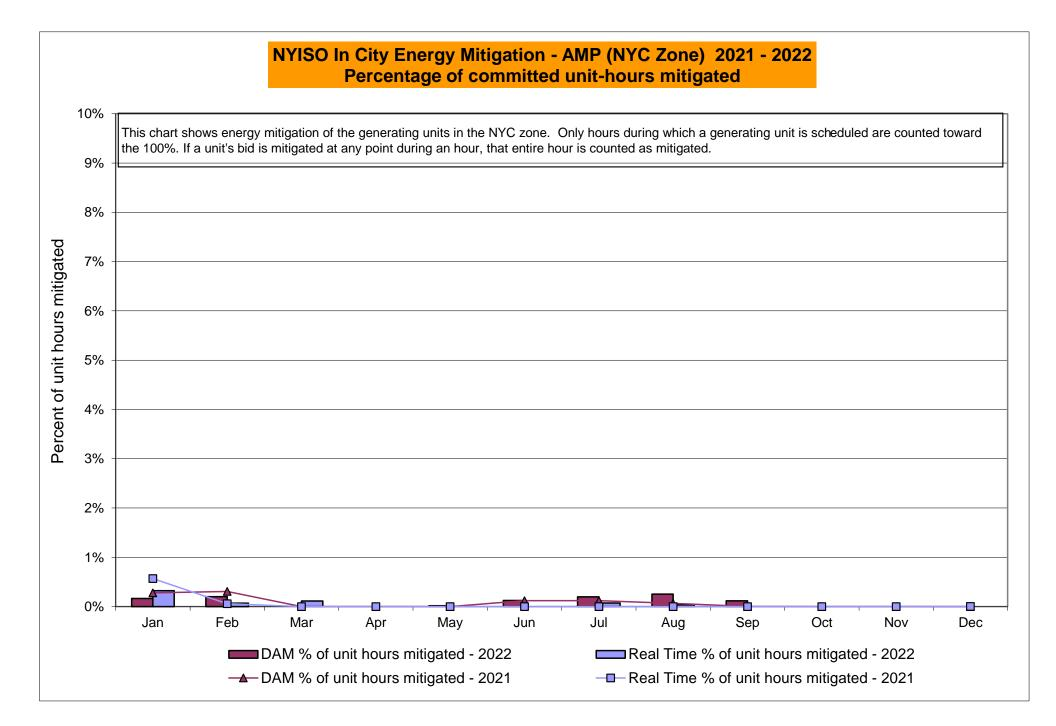
## NYISO Markets Ancillary Services Statistics - Unweighted Price (\$/MWH) - DAM

	NTISU Wark	CIS AIICII	ialy Jelv	1003 010	131163 -	Unweign				<u> </u>		
2022 RTC Market	January	<u>February</u>	March	<u>April</u>	May	June	July	<u>August</u>	<u>September</u>	October	November	December
10 Min Spin Long Island (K)	11.75	7.55	4.73	2.39	3.15	5.06	4.34	6.79	2.49	1.72		
10 Min Spin NYC (J)	11.75	7.81	4.92	2.53	3.72	5.51	4.88	8.90	2.71	1.87		
10 Min Spin SENY (GHI)	11.75	7.55	4.73	2.39	3.15	5.06	4.34	6.79	2.49	1.72		
10 Min Spin East (F)	11.68	7.55	4.71	2.36	2.98	4.03	4.03	5.27	2.29	1.72		
10 Min Spin West (ABCDE)	7.59	5.49	1.27	1.03	1.75	2.47	1.58	3.05	0.99	0.40		
10 Min Non Synch Long Island (K)	3.67	0.69	2.97	0.37	1.47	2.88	3.19	4.89	0.92	0.07		
10 Min Non Synch NYC (J)	3.67	0.95	3.16	0.51	2.04	3.34	3.73	7.00	1.13	0.21		
10 Min Non Synch SENY (GHI)	3.67	0.69	2.97	0.37	1.47	2.88	3.19	4.89	0.92	0.07		
10 Min Non Synch East (F)	3.60	0.69	2.96	0.33	1.31	1.86	2.88	3.37	0.72	0.07		
10 Min Non Synch West (ABCDE)	1.79	0.24	0.29	0.30	1.00	1.58	1.33	2.13	0.28	0.02		
30 Min Long Island (K)	1.55	0.24	0.31	0.34	1.17	2.61	1.77	3.65	0.47	0.02		
30 Min NYC (J)	1.55	0.24	0.31	0.34	1.34	2.74	1.85	4.43	0.52	0.02		
30 Min SENY (GHI)	1.55	0.24	0.31	0.34	1.17	2.61	1.77	3.65	0.47	0.02		
30 Min East (F)	1.48	0.24	0.29	0.30	1.00	1.58	1.46	2.13	0.28	0.02		
30 Min West (ÁBCDE)	1.48	0.24	0.29	0.30	1.00	1.58	1.33	2.13	0.28	0.02		
Regulation	31.59	17.95	12.23	7.77	8.36	14.11	7.96	9.46	12.79	8.03		
NYCA Regulation Movement	0.16	0.17	0.14	0.10	0.13	0.20	0.18	0.23	0.22	0.16		
2021	January	<u>February</u>	March	<u>April</u>	May	<u>June</u>	<u>July</u>	<u>August</u>	<u>September</u>	<u>October</u>	<u>November</u>	<u>December</u>
RTC Market		-			-			-				
<u>RTC Market</u> 10 Min Spin Long Island (K)	1.65	1.53	1.29	0.58	0.61	2.86	1.25	2.21	1.04	1.59	2.18	2.42
<u>RTC Market</u> 10 Min Spin Long Island (K) 10 Min Spin NYC (J)	1.65 1.65	1.53 1.53	1.29 1.29	0.58 0.58	0.61 0.91	2.86 4.26	1.25 1.34	2.21 2.59	1.04 1.37	1.59 1.63	2.18 2.48	2.42 2.48
<u>RTC Market</u> 10 Min Spin Long Island (K) 10 Min Spin NYC (J) 10 Min Spin SENY (GHI)	1.65 1.65 1.65	1.53 1.53 1.53	1.29 1.29 1.29	0.58 0.58 0.58	0.61 0.91 0.61	2.86 4.26 2.86	1.25 1.34 1.25	2.21 2.59 2.21	1.04 1.37 1.04	1.59 1.63 1.59	2.18 2.48 2.18	2.42 2.48 2.42
<u>RTC Market</u> 10 Min Spin Long Island (K) 10 Min Spin NYC (J) 10 Min Spin SENY (GHI) 10 Min Spin East (F)	1.65 1.65 1.65 1.65	1.53 1.53 1.53 1.53	1.29 1.29 1.29 1.29	0.58 0.58 0.58 0.58	0.61 0.91 0.61 0.61	2.86 4.26 2.86 2.73	1.25 1.34 1.25 1.14	2.21 2.59 2.21 2.01	1.04 1.37 1.04 0.64	1.59 1.63 1.59 1.57	2.18 2.48 2.18 2.18	2.42 2.48 2.42 2.42
<u>RTC Market</u> 10 Min Spin Long Island (K) 10 Min Spin NYC (J) 10 Min Spin SENY (GHI) 10 Min Spin East (F) 10 Min Spin West (ABCDE)	1.65 1.65 1.65 1.65 1.65 1.16	1.53 1.53 1.53 1.53 0.93	1.29 1.29 1.29 1.29 0.88	0.58 0.58 0.58 0.58 0.22	0.61 0.91 0.61 0.61 0.07	2.86 4.26 2.86 2.73 1.51	1.25 1.34 1.25 1.14 0.32	2.21 2.59 2.21 2.01 1.69	1.04 1.37 1.04 0.64 0.11	1.59 1.63 1.59 1.57 0.30	2.18 2.48 2.18 2.18 0.82	2.42 2.48 2.42 2.42 1.22
<u>RTC Market</u> 10 Min Spin Long Island (K) 10 Min Spin NYC (J) 10 Min Spin SENY (GHI) 10 Min Spin East (F) 10 Min Spin West (ABCDE) 10 Min Non Synch Long Island (K)	1.65 1.65 1.65 1.65 1.16 0.49	1.53 1.53 1.53 1.53 0.93 0.00	1.29 1.29 1.29 1.29 0.88 0.02	0.58 0.58 0.58 0.58 0.22 0.00	0.61 0.91 0.61 0.61 0.07 0.05	2.86 4.26 2.86 2.73 1.51 2.40	1.25 1.34 1.25 1.14 0.32 1.11	2.21 2.59 2.21 2.01 1.69 2.02	1.04 1.37 1.04 0.64 0.11 0.45	1.59 1.63 1.59 1.57 0.30 0.09	2.18 2.48 2.18 2.18 0.82 0.29	2.42 2.48 2.42 2.42 1.22 0.05
RTC Market 10 Min Spin Long Island (K) 10 Min Spin NYC (J) 10 Min Spin SENY (GHI) 10 Min Spin East (F) 10 Min Spin West (ABCDE) 10 Min Non Synch Long Island (K) 10 Min Non Synch NYC (J)	1.65 1.65 1.65 1.65 1.16 0.49 0.49	1.53 1.53 1.53 1.53 0.93 0.00 0.00	1.29 1.29 1.29 0.88 0.02 0.02	0.58 0.58 0.58 0.58 0.22 0.00 0.00	0.61 0.91 0.61 0.07 0.05 0.35	2.86 4.26 2.86 2.73 1.51 2.40 3.80	1.25 1.34 1.25 1.14 0.32 1.11 1.20	2.21 2.59 2.21 2.01 1.69 2.02 2.40	1.04 1.37 1.04 0.64 0.11 0.45 0.79	1.59 1.63 1.59 1.57 0.30 0.09 0.13	2.18 2.48 2.18 2.18 0.82 0.29 0.59	2.42 2.48 2.42 2.42 1.22 0.05 0.11
<u>RTC Market</u> 10 Min Spin Long Island (K) 10 Min Spin NYC (J) 10 Min Spin SENY (GHI) 10 Min Spin West (ABCDE) 10 Min Spin West (ABCDE) 10 Min Non Synch Long Island (K) 10 Min Non Synch NYC (J) 10 Min Non Synch SENY (GHI)	1.65 1.65 1.65 1.65 1.16 0.49 0.49 0.49	1.53 1.53 1.53 1.53 0.93 0.00 0.00 0.00	1.29 1.29 1.29 1.29 0.88 0.02 0.02 0.02	0.58 0.58 0.58 0.58 0.22 0.00 0.00 0.00	0.61 0.91 0.61 0.07 0.05 0.35 0.05	2.86 4.26 2.86 2.73 1.51 2.40 3.80 2.40	1.25 1.34 1.25 1.14 0.32 1.11 1.20 1.11	2.21 2.59 2.21 2.01 1.69 2.02 2.40 2.02	1.04 1.37 1.04 0.64 0.11 0.45 0.79 0.45	1.59 1.63 1.59 1.57 0.30 0.09 0.13 0.09	2.18 2.48 2.18 0.82 0.29 0.59 0.29	2.42 2.48 2.42 2.42 1.22 0.05 0.11 0.05
RTC Market 10 Min Spin Long Island (K) 10 Min Spin NYC (J) 10 Min Spin SENY (GHI) 10 Min Spin East (F) 10 Min Spin West (ABCDE) 10 Min Non Synch Long Island (K) 10 Min Non Synch NYC (J) 10 Min Non Synch SENY (GHI) 10 Min Non Synch East (F)	1.65 1.65 1.65 1.65 1.16 0.49 0.49 0.49 0.49 0.49	1.53 1.53 1.53 1.53 0.93 0.00 0.00 0.00 0.00 0.00	1.29 1.29 1.29 1.29 0.88 0.02 0.02 0.02 0.02 0.02	0.58 0.58 0.58 0.22 0.00 0.00 0.00 0.00 0.00	0.61 0.91 0.61 0.07 0.05 0.35 0.05 0.05	2.86 4.26 2.86 2.73 1.51 2.40 3.80 2.40 2.27	1.25 1.34 1.25 1.14 0.32 1.11 1.20 1.11 1.01	2.21 2.59 2.21 2.01 1.69 2.02 2.40 2.02 1.83	1.04 1.37 1.04 0.64 0.11 0.45 0.79 0.45 0.06	1.59 1.63 1.59 1.57 0.30 0.09 0.13 0.09 0.07	2.18 2.48 2.18 2.18 0.82 0.29 0.59 0.29 0.29	2.42 2.48 2.42 2.42 1.22 0.05 0.11 0.05 0.05
RTC Market10 Min Spin Long Island (K)10 Min Spin NYC (J)10 Min Spin SENY (GHI)10 Min Spin East (F)10 Min Spin West (ABCDE)10 Min Non Synch Long Island (K)10 Min Non Synch NYC (J)10 Min Non Synch SENY (GHI)10 Min Non Synch East (F)10 Min Non Synch West (ABCDE)	1.65 1.65 1.65 1.65 1.16 0.49 0.49 0.49 0.49 0.49 0.49 0.26	$ \begin{array}{c} 1.53\\ 1.53\\ 1.53\\ 0.93\\ 0.00$	1.29 1.29 1.29 0.88 0.02 0.02 0.02 0.02 0.02 0.02 0.01	0.58 0.58 0.58 0.22 0.00 0.00 0.00 0.00 0.00 0.00	0.61 0.91 0.61 0.07 0.05 0.35 0.05 0.05 0.05 0.00	2.86 4.26 2.86 2.73 1.51 2.40 3.80 2.40 2.27 1.42	1.25 1.34 1.25 1.14 0.32 1.11 1.20 1.11 1.01 0.30	2.21 2.59 2.21 2.01 1.69 2.02 2.40 2.02 1.83 1.67	1.04 1.37 1.04 0.64 0.11 0.45 0.79 0.45 0.06 0.04	1.59 1.63 1.59 1.57 0.30 0.09 0.13 0.09 0.07 0.05	2.18 2.48 2.18 2.18 0.82 0.29 0.59 0.29 0.29 0.29 0.29 0.05	2.42 2.48 2.42 2.42 1.22 0.05 0.11 0.05 0.05 0.05 0.00
RTC Market10 Min Spin Long Island (K)10 Min Spin NYC (J)10 Min Spin SENY (GHI)10 Min Spin East (F)10 Min Spin West (ABCDE)10 Min Non Synch Long Island (K)10 Min Non Synch NYC (J)10 Min Non Synch SENY (GHI)10 Min Non Synch East (F)10 Min Non Synch West (ABCDE)30 Min Long Island (K)	$ \begin{array}{c} 1.65\\ 1.65\\ 1.65\\ 1.65\\ 1.65\\ 1.16\\ 0.49\\ 0.49\\ 0.49\\ 0.49\\ 0.49\\ 0.26\\ 0.10\\ \end{array} $	$     \begin{array}{r}       1.53 \\       1.53 \\       1.53 \\       1.53 \\       0.93 \\       0.00 \\       $	1.29 1.29 1.29 1.29 0.88 0.02 0.02 0.02 0.02 0.02 0.02 0.01 0.01	0.58 0.58 0.58 0.22 0.00 0.00 0.00 0.00 0.00 0.00 0.0	0.61 0.91 0.61 0.07 0.05 0.35 0.05 0.05 0.05 0.00 0.00	2.86 4.26 2.86 2.73 1.51 2.40 3.80 2.40 2.27 1.42 1.56	1.25 1.34 1.25 1.14 0.32 1.11 1.20 1.11 1.01 0.30 0.36	2.21 2.59 2.21 2.01 1.69 2.02 2.40 2.02 1.83 1.67 1.86	1.04 1.37 1.04 0.64 0.11 0.45 0.79 0.45 0.06 0.04 0.04	$\begin{array}{c} 1.59 \\ 1.63 \\ 1.59 \\ 1.57 \\ 0.30 \\ 0.09 \\ 0.13 \\ 0.09 \\ 0.07 \\ 0.05 \\ 0.07 \end{array}$	2.18 2.48 2.18 2.18 0.29 0.59 0.29 0.29 0.29 0.29 0.05 0.05	2.42 2.48 2.42 1.22 0.05 0.11 0.05 0.05 0.05 0.00 0.00
RTC Market10 Min Spin Long Island (K)10 Min Spin NYC (J)10 Min Spin SENY (GHI)10 Min Spin East (F)10 Min Spin West (ABCDE)10 Min Non Synch Long Island (K)10 Min Non Synch NYC (J)10 Min Non Synch SENY (GHI)10 Min Non Synch East (F)10 Min Non Synch West (ABCDE)30 Min Long Island (K)30 Min NYC (J)	$\begin{array}{c} 1.65\\ 1.65\\ 1.65\\ 1.65\\ 1.65\\ 1.16\\ 0.49\\ 0.49\\ 0.49\\ 0.49\\ 0.49\\ 0.26\\ 0.10\\ 0.10\\ 0.10\\ \end{array}$	$ \begin{array}{c} 1.53\\ 1.53\\ 1.53\\ 0.93\\ 0.00$	1.29 1.29 1.29 0.88 0.02 0.02 0.02 0.02 0.02 0.01 0.01 0.01	0.58 0.58 0.58 0.22 0.00 0.00 0.00 0.00 0.00 0.00 0.0	0.61 0.91 0.61 0.07 0.05 0.35 0.05 0.05 0.00 0.00 0.00 0.12	2.86 4.26 2.83 1.51 2.40 3.80 2.40 2.27 1.42 1.56 2.34	1.25 1.34 1.25 1.14 0.32 1.11 1.20 1.11 1.01 0.30 0.36 0.37	2.21 2.59 2.21 2.01 1.69 2.02 2.40 2.02 1.83 1.67 1.86 1.90	$\begin{array}{c} 1.04\\ 1.37\\ 1.04\\ 0.64\\ 0.11\\ 0.45\\ 0.79\\ 0.45\\ 0.06\\ 0.04\\ 0.44\\ 0.46\end{array}$	$\begin{array}{c} 1.59 \\ 1.63 \\ 1.59 \\ 1.57 \\ 0.30 \\ 0.09 \\ 0.13 \\ 0.09 \\ 0.07 \\ 0.05 \\ 0.07 \\ 0.07 \end{array}$	2.18 2.48 2.18 0.82 0.29 0.59 0.29 0.29 0.29 0.05 0.05 0.05	2.42 2.48 2.42 2.42 1.22 0.05 0.11 0.05 0.05 0.05 0.00 0.00 0.00
RTC Market         10 Min Spin Long Island (K)         10 Min Spin NYC (J)         10 Min Spin SENY (GHI)         10 Min Spin West (ABCDE)         10 Min Non Synch Long Island (K)         10 Min Non Synch NYC (J)         10 Min Non Synch SENY (GHI)         10 Min Non Synch SENY (GHI)         10 Min Non Synch East (F)         10 Min Non Synch West (ABCDE)         30 Min Long Island (K)         30 Min NYC (J)         30 Min SENY (GHI)	1.65 1.65 1.65 1.65 1.16 0.49 0.49 0.49 0.49 0.49 0.49 0.26 0.10 0.10 0.10	$ \begin{array}{c} 1.53\\ 1.53\\ 1.53\\ 1.53\\ 0.93\\ 0.00$	1.29 1.29 1.29 0.88 0.02 0.02 0.02 0.02 0.02 0.01 0.01 0.01	0.58 0.58 0.58 0.22 0.00 0.00 0.00 0.00 0.00 0.00 0.0	0.61 0.91 0.61 0.07 0.05 0.35 0.05 0.05 0.05 0.00 0.00 0.00	2.86 4.26 2.86 2.73 1.51 2.40 3.80 2.40 2.27 1.42 1.56 2.34 1.56	$\begin{array}{c} 1.25\\ 1.34\\ 1.25\\ 1.14\\ 0.32\\ 1.11\\ 1.20\\ 1.11\\ 1.01\\ 0.30\\ 0.36\\ 0.37\\ 0.36\end{array}$	2.21 2.59 2.21 2.01 1.69 2.02 2.40 2.02 1.83 1.67 1.86 1.90 1.86	$\begin{array}{c} 1.04\\ 1.37\\ 1.04\\ 0.64\\ 0.11\\ 0.45\\ 0.79\\ 0.45\\ 0.06\\ 0.04\\ 0.44\\ 0.46\\ 0.44\\ 0.44\end{array}$	$\begin{array}{c} 1.59 \\ 1.63 \\ 1.59 \\ 1.57 \\ 0.30 \\ 0.09 \\ 0.13 \\ 0.09 \\ 0.07 \\ 0.05 \\ 0.07 \\ 0.07 \\ 0.07 \end{array}$	$\begin{array}{c} 2.18\\ 2.48\\ 2.18\\ 0.82\\ 0.29\\ 0.59\\ 0.29\\ 0.29\\ 0.05\\ 0.05\\ 0.05\\ 0.05\\ 0.05\\ 0.05\\ \end{array}$	2.42 2.48 2.42 1.22 0.05 0.11 0.05 0.05 0.00 0.00 0.00 0.00
RTC Market10 Min Spin Long Island (K)10 Min Spin NYC (J)10 Min Spin SENY (GHI)10 Min Spin West (ABCDE)10 Min Spin West (ABCDE)10 Min Non Synch Long Island (K)10 Min Non Synch NYC (J)10 Min Non Synch East (F)10 Min Non Synch East (F)10 Min Non Synch West (ABCDE)30 Min Long Island (K)30 Min SENY (GHI)30 Min East (F)	$\begin{array}{c} 1.65\\ 1.65\\ 1.65\\ 1.65\\ 1.65\\ 1.16\\ 0.49\\ 0.49\\ 0.49\\ 0.49\\ 0.49\\ 0.26\\ 0.10\\$	$ \begin{array}{c} 1.53\\ 1.53\\ 1.53\\ 1.53\\ 0.93\\ 0.00$	1.29 1.29 1.29 0.88 0.02 0.02 0.02 0.02 0.02 0.01 0.01 0.01	0.58 0.58 0.58 0.22 0.00 0.00 0.00 0.00 0.00 0.00 0.0	0.61 0.91 0.61 0.07 0.05 0.05 0.05 0.05 0.00 0.00 0.12 0.00 0.00 0.00	2.86 4.26 2.86 2.73 1.51 2.40 3.80 2.40 2.27 1.42 1.56 2.34 1.56 1.42	$1.25 \\ 1.34 \\ 1.25 \\ 1.14 \\ 0.32 \\ 1.11 \\ 1.20 \\ 1.11 \\ 1.01 \\ 0.30 \\ 0.36 \\ 0.37 \\ 0.36 \\ 0.26 \\ $	2.21 2.59 2.21 2.01 1.69 2.02 2.40 2.02 1.83 1.67 1.86 1.90 1.86 1.67	$\begin{array}{c} 1.04\\ 1.37\\ 1.04\\ 0.64\\ 0.11\\ 0.45\\ 0.79\\ 0.45\\ 0.06\\ 0.04\\ 0.44\\ 0.46\\ 0.44\\ 0.04\\ \end{array}$	$\begin{array}{c} 1.59 \\ 1.63 \\ 1.57 \\ 0.30 \\ 0.09 \\ 0.13 \\ 0.09 \\ 0.07 \\ 0.05 \\ 0.07 \\ 0.07 \\ 0.07 \\ 0.07 \\ 0.05 \end{array}$	$\begin{array}{c} 2.18\\ 2.48\\ 2.18\\ 0.82\\ 0.29\\ 0.59\\ 0.29\\ 0.29\\ 0.05\\$	2.42 2.48 2.42 1.22 0.05 0.11 0.05 0.05 0.00 0.00 0.00 0.00
RTC Market10 Min Spin Long Island (K)10 Min Spin NYC (J)10 Min Spin SENY (GHI)10 Min Spin West (ABCDE)10 Min Spin West (ABCDE)10 Min Non Synch Long Island (K)10 Min Non Synch NYC (J)10 Min Non Synch East (F)10 Min Non Synch West (ABCDE)30 Min Long Island (K)30 Min SENY (GHI)30 Min SENY (GHI)30 Min Long Island (K)30 Min SENY (GHI)30 Min SENY (GHI)30 Min SENY (GHI)30 Min SENY (GHI)30 Min East (F)30 Min West (ABCDE)	$\begin{array}{c} 1.65\\ 1.65\\ 1.65\\ 1.65\\ 1.65\\ 1.16\\ 0.49\\ 0.49\\ 0.49\\ 0.49\\ 0.49\\ 0.26\\ 0.10\\$	$ \begin{array}{c} 1.53\\ 1.53\\ 1.53\\ 1.53\\ 0.93\\ 0.00$	1.29 1.29 1.29 0.88 0.02 0.02 0.02 0.02 0.02 0.01 0.01 0.01	0.58 0.58 0.58 0.22 0.00 0.00 0.00 0.00 0.00 0.00 0.0	0.61 0.91 0.61 0.07 0.05 0.05 0.05 0.05 0.00 0.00 0.00	2.86 4.26 2.86 2.73 1.51 2.40 3.80 2.40 2.27 1.42 1.56 2.34 1.56 1.42 1.42	$\begin{array}{c} 1.25\\ 1.34\\ 1.25\\ 1.14\\ 0.32\\ 1.11\\ 1.20\\ 1.11\\ 1.01\\ 0.30\\ 0.36\\ 0.37\\ 0.36\\ 0.26\\ 0.26\\ 0.26\end{array}$	2.21 2.59 2.21 2.01 1.69 2.02 2.40 2.02 1.83 1.67 1.86 1.90 1.86 1.67 1.67	$\begin{array}{c} 1.04\\ 1.37\\ 1.04\\ 0.64\\ 0.11\\ 0.45\\ 0.79\\ 0.45\\ 0.06\\ 0.04\\ 0.44\\ 0.46\\ 0.44\\ 0.04\\ 0.04\\ 0.04\\ 0.04\end{array}$	$\begin{array}{c} 1.59 \\ 1.63 \\ 1.59 \\ 1.57 \\ 0.30 \\ 0.09 \\ 0.13 \\ 0.09 \\ 0.07 \\ 0.05 \\ 0.07 \\ 0.07 \\ 0.07 \\ 0.07 \\ 0.05 \\ 0.05 \\ 0.05 \end{array}$	$\begin{array}{c} 2.18\\ 2.48\\ 2.18\\ 2.18\\ 0.82\\ 0.29\\ 0.59\\ 0.29\\ 0.29\\ 0.05\\$	$\begin{array}{c} 2.42 \\ 2.48 \\ 2.42 \\ 2.42 \\ 1.22 \\ 0.05 \\ 0.11 \\ 0.05 \\ 0.05 \\ 0.00 \\ 0.$
RTC Market10 Min Spin Long Island (K)10 Min Spin NYC (J)10 Min Spin SENY (GHI)10 Min Spin West (ABCDE)10 Min Spin West (ABCDE)10 Min Non Synch Long Island (K)10 Min Non Synch NYC (J)10 Min Non Synch East (F)10 Min Non Synch East (F)10 Min Non Synch West (ABCDE)30 Min Long Island (K)30 Min SENY (GHI)30 Min East (F)	$\begin{array}{c} 1.65\\ 1.65\\ 1.65\\ 1.65\\ 1.65\\ 1.16\\ 0.49\\ 0.49\\ 0.49\\ 0.49\\ 0.49\\ 0.26\\ 0.10\\$	$ \begin{array}{c} 1.53\\ 1.53\\ 1.53\\ 1.53\\ 0.93\\ 0.00$	1.29 1.29 1.29 0.88 0.02 0.02 0.02 0.02 0.02 0.01 0.01 0.01	0.58 0.58 0.58 0.22 0.00 0.00 0.00 0.00 0.00 0.00 0.0	0.61 0.91 0.61 0.07 0.05 0.05 0.05 0.05 0.00 0.00 0.12 0.00 0.00 0.00	2.86 4.26 2.86 2.73 1.51 2.40 3.80 2.40 2.27 1.42 1.56 2.34 1.56 1.42	$1.25 \\ 1.34 \\ 1.25 \\ 1.14 \\ 0.32 \\ 1.11 \\ 1.20 \\ 1.11 \\ 1.01 \\ 0.30 \\ 0.36 \\ 0.37 \\ 0.36 \\ 0.26 \\ $	2.21 2.59 2.21 2.01 1.69 2.02 2.40 2.02 1.83 1.67 1.86 1.90 1.86 1.67	$\begin{array}{c} 1.04\\ 1.37\\ 1.04\\ 0.64\\ 0.11\\ 0.45\\ 0.79\\ 0.45\\ 0.06\\ 0.04\\ 0.44\\ 0.46\\ 0.44\\ 0.04\\ \end{array}$	$\begin{array}{c} 1.59 \\ 1.63 \\ 1.57 \\ 0.30 \\ 0.09 \\ 0.13 \\ 0.09 \\ 0.07 \\ 0.05 \\ 0.07 \\ 0.07 \\ 0.07 \\ 0.07 \\ 0.05 \end{array}$	$\begin{array}{c} 2.18\\ 2.48\\ 2.18\\ 0.82\\ 0.29\\ 0.59\\ 0.29\\ 0.29\\ 0.05\\$	2.42 2.48 2.42 1.22 0.05 0.11 0.05 0.05 0.00 0.00 0.00 0.00

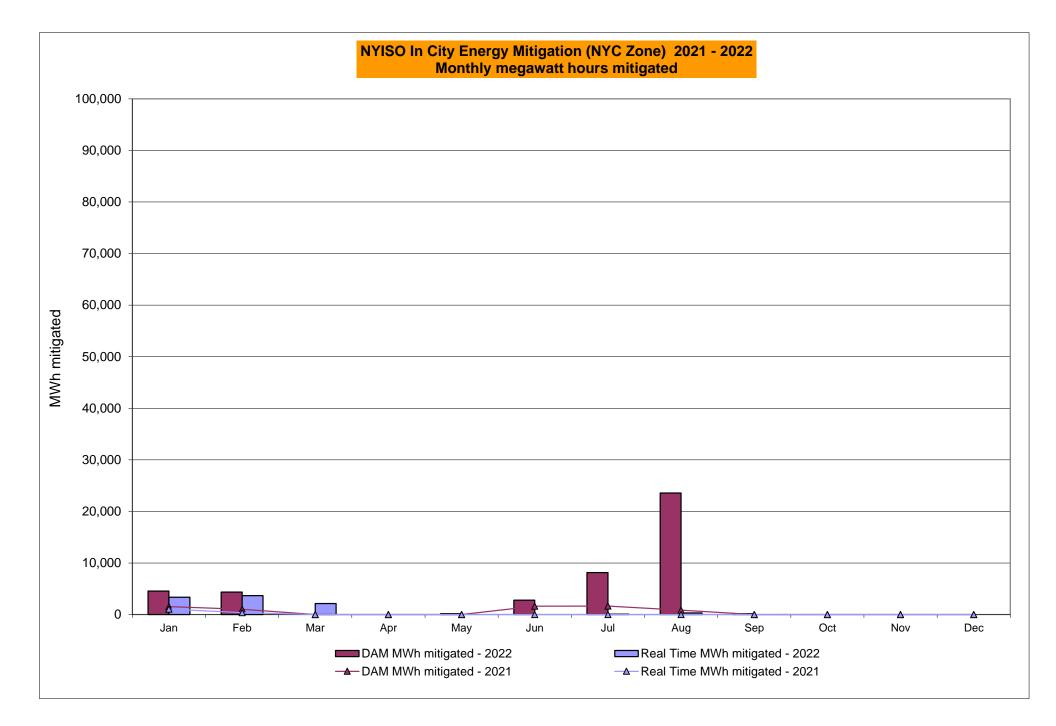
#### NYISO Markets Ancillary Services Statistics - Unweighted Price (\$/MWH) - RTC

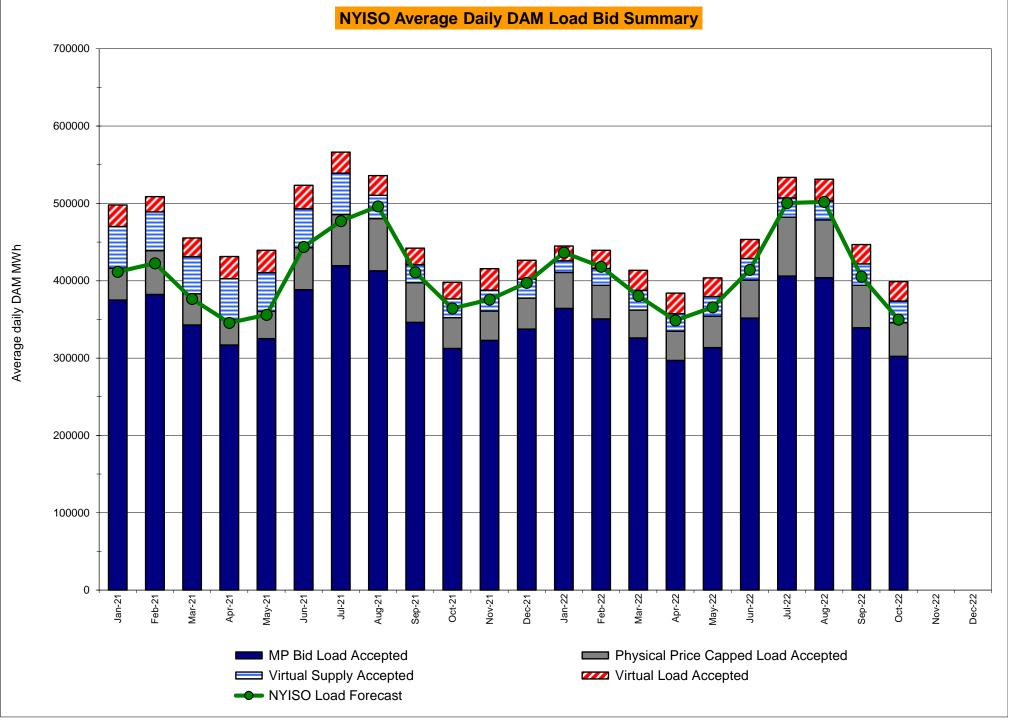
	<u>IN 1150 Mari</u>					United				-		
2022 Real Time Market	January	February	March	<u>April</u>	May	June	July	<u>August</u>	<u>September</u>	<u>October</u>	November	December
10 Min Spin Long Island (K)	17.99	9.02	6.90	3.15	2.68	4.93	6.01	10.69	3.49	3.23		
10 Min Spin NYC (J)	18.04	9.27	7.04	3.27	3.17	5.46	6.66	12.88	3.74	3.41		
10 Min Spin SENY (GHI)	17.99	9.02	6.90	3.15	2.68	4.93	6.01	10.69	3.49	3.23		
10 Min Spin East (F)	17.97	9.02	6.90	3.15	2.62	4.39	5.65	8.61	3.27	3.22		
10 Min Spin West (ABCDE)	13.47	7.56	2.14	1.83	1.76	3.13	2.70	5.68	1.84	1.40		
10 Min Non Synch Long Island (K)	5.34	0.59	4.05	0.40	0.43	2.42	4.26	6.67	0.81	0.38		
10 Min Non Synch NYC (J)	5.40	0.84	4.19	0.51	0.92	2.95	4.90	8.85	1.06	0.56		
10 Min Non Synch SENY (GHI)	5.34	0.59	4.05	0.40	0.43	2.42	4.26	6.67	0.81	0.38		
10 Min Non Synch East (F)	5.33	0.59	4.05	0.40	0.37	1.88	3.90	4.58	0.59	0.37		
10 Min Non Synch West (ABCDE)	2.46	0.20	0.19	0.29	0.34	1.51	1.79	2.37	0.25	0.01		
30 Min Long Island (K)	1.42	0.20	0.16	0.29	0.40	2.05	2.28	4.29	0.47	0.01		
30 Min NYC (J)	1.42	0.20	0.16	0.29	0.56	2.20	2.41	5.15	0.52	0.01		
30 Min SENY (GHI)	1.42	0.20	0.16	0.29	0.40	2.05	2.28	4.29	0.47	0.01		
30 Min East (F)	1.41	0.20	0.16	0.29	0.34	1.51	1.92	2.21	0.25	0.01		
30 Min West (ABCDE)	1.41	0.20	0.16	0.29	0.34	1.51	1.79	2.21	0.25	0.01		
Regulation	33.92	18.10	11.81	8.22	8.23	11.84	8.95	11.52	11.36	8.91		
NYCA Regulation Movement	0.16	0.17	0.15	0.10	0.13	0.20	0.18	0.23	0.23	0.16		
<u>2021</u>	<u>January</u>	<b>February</b>	March	April	May	June	<u>July</u>	<u>August</u>	September	October	November	December
2021 Real Time Market	<u>January</u>	<u>February</u>	March	<u>April</u>	<u>May</u>	<u>June</u>	<u>July</u>	<u>August</u>	<u>September</u>	<u>October</u>	<u>November</u>	<u>December</u>
	<u>January</u> 3.75	<u>February</u> 2.96	<u>March</u> 3.57	<u>April</u> 1.51	<u>May</u> 0.90	<u>June</u> 2.38	<u>July</u> 1.67	<u>August</u> 1.38	<u>September</u> 0.80	<u>October</u> 2.62	<u>November</u> 4.53	December 4.99
Real Time Market		-			-			-				
Real Time Market 10 Min Spin Long Island (K)	3.75	2.96	3.57	1.51	0.90	2.38	1.67	1.38	0.80	2.62	4.53	4.99
Real Time Market 10 Min Spin Long Island (K) 10 Min Spin NYC (J)	3.75 3.75 3.75 3.75 3.75	2.96 2.96	3.57 3.57 3.57 3.57	1.51 1.51	0.90 1.16	2.38 3.77	1.67 1.78 1.67 1.60	1.38 1.71 1.38 1.28	0.80 1.13 0.80 0.52	2.62 2.70	4.53 4.90	4.99 5.07 4.99 4.99
Real Time Market 10 Min Spin Long Island (K) 10 Min Spin NYC (J) 10 Min Spin SENY (GHI) 10 Min Spin East (F) 10 Min Spin West (ABCDE)	3.75 3.75 3.75 3.75 3.75 2.64	2.96 2.96 2.96 2.96 2.03	3.57 3.57 3.57 3.57 2.78	1.51 1.51 1.51 1.51 0.49	0.90 1.16 0.90 0.90 0.15	2.38 3.77 2.38 2.35 1.25	1.67 1.78 1.67 1.60 0.39	1.38 1.71 1.38 1.28 0.99	0.80 1.13 0.80 0.52 0.16	2.62 2.70 2.62	4.53 4.90 4.53 4.53 2.75	4.99 5.07 4.99 4.99 3.49
Real Time Market 10 Min Spin Long Island (K) 10 Min Spin NYC (J) 10 Min Spin SENY (GHI) 10 Min Spin East (F) 10 Min Spin West (ABCDE) 10 Min Non Synch Long Island (K)	3.75 3.75 3.75 3.75 2.64 1.13	2.96 2.96 2.96 2.96	3.57 3.57 3.57 3.57	1.51 1.51 1.51 1.51 0.49 0.12	0.90 1.16 0.90 0.90	2.38 3.77 2.38 2.35	1.67 1.78 1.67 1.60 0.39 1.44	1.38 1.71 1.38 1.28	0.80 1.13 0.80 0.52	2.62 2.70 2.62 2.59	4.53 4.90 4.53 4.53	4.99 5.07 4.99 4.99 3.49 0.21
Real Time Market 10 Min Spin Long Island (K) 10 Min Spin NYC (J) 10 Min Spin SENY (GHI) 10 Min Spin East (F) 10 Min Spin West (ABCDE) 10 Min Non Synch Long Island (K) 10 Min Non Synch NYC (J)	3.75 3.75 3.75 3.75 2.64 1.13 1.13	2.96 2.96 2.96 2.96 2.03	3.57 3.57 3.57 3.57 2.78	1.51 1.51 1.51 1.51 0.49 0.12 0.12	0.90 1.16 0.90 0.90 0.15 0.16 0.42	2.38 3.77 2.38 2.35 1.25	1.67 1.78 1.67 1.60 0.39	1.38 1.71 1.38 1.28 0.99	0.80 1.13 0.80 0.52 0.16	2.62 2.70 2.62 2.59 1.01	4.53 4.90 4.53 4.53 2.75	4.99 5.07 4.99 4.99 3.49 0.21 0.29
Real Time Market 10 Min Spin Long Island (K) 10 Min Spin NYC (J) 10 Min Spin SENY (GHI) 10 Min Spin East (F) 10 Min Spin West (ABCDE) 10 Min Non Synch Long Island (K) 10 Min Non Synch NYC (J) 10 Min Non Synch SENY (GHI)	3.75 3.75 3.75 3.75 2.64 1.13	2.96 2.96 2.96 2.96 2.03 0.02	3.57 3.57 3.57 3.57 2.78 0.03	1.51 1.51 1.51 0.49 0.12 0.12 0.12	0.90 1.16 0.90 0.90 0.15 0.16	2.38 3.77 2.38 2.35 1.25 1.68	1.67 1.78 1.67 1.60 0.39 1.44	1.38 1.71 1.38 1.28 0.99 1.06 1.39 1.06	0.80 1.13 0.80 0.52 0.16 0.32	2.62 2.70 2.62 2.59 1.01 0.10 0.18 0.10	4.53 4.90 4.53 4.53 2.75 0.26	4.99 5.07 4.99 3.49 0.21 0.29 0.21
Real Time Market 10 Min Spin Long Island (K) 10 Min Spin NYC (J) 10 Min Spin SENY (GHI) 10 Min Spin East (F) 10 Min Spin West (ABCDE) 10 Min Non Synch Long Island (K) 10 Min Non Synch NYC (J)	3.75 3.75 3.75 3.75 2.64 1.13 1.13 1.13 1.13	2.96 2.96 2.96 2.03 0.02 0.02 0.02 0.02 0.02	3.57 3.57 3.57 2.78 0.03 0.03 0.03 0.03 0.03	1.51 1.51 1.51 1.51 0.49 0.12 0.12 0.12 0.12 0.12	0.90 1.16 0.90 0.90 0.15 0.16 0.42	2.38 3.77 2.38 2.35 1.25 1.68 3.07	1.67 1.78 1.67 1.60 0.39 1.44 1.56 1.44 1.38	1.38 1.71 1.38 1.28 0.99 1.06 1.39 1.06 0.97	0.80 1.13 0.80 0.52 0.16 0.32 0.64	2.62 2.70 2.62 2.59 1.01 0.10 0.18 0.10 0.07	4.53 4.90 4.53 4.53 2.75 0.26 0.63	4.99 5.07 4.99 4.99 3.49 0.21 0.29 0.21 0.21
Real Time Market10 Min Spin Long Island (K)10 Min Spin NYC (J)10 Min Spin SENY (GHI)10 Min Spin East (F)10 Min Spin West (ABCDE)10 Min Non Synch Long Island (K)10 Min Non Synch NYC (J)10 Min Non Synch SENY (GHI)10 Min Non Synch East (F)10 Min Non Synch East (F)10 Min Non Synch West (ABCDE)	3.75 3.75 3.75 3.75 2.64 1.13 1.13 1.13 1.13 1.13 0.40	2.96 2.96 2.96 2.03 0.02 0.02 0.02 0.02 0.02 0.02 0.00	3.57 3.57 3.57 2.78 0.03 0.03 0.03 0.03 0.03 0.03 0.02	1.51 1.51 1.51 0.49 0.12 0.12 0.12	0.90 1.16 0.90 0.90 0.15 0.16 0.42 0.16 0.16 0.16 0.02	2.38 3.77 2.38 2.35 1.25 1.68 3.07 1.68 1.65 1.04	1.67 1.78 1.67 1.60 0.39 1.44 1.56 1.44 1.38 0.27	1.38 1.71 1.38 1.28 0.99 1.06 1.39 1.06 0.97 0.82	$\begin{array}{c} 0.80 \\ 1.13 \\ 0.80 \\ 0.52 \\ 0.16 \\ 0.32 \\ 0.64 \\ 0.32 \\ 0.04 \\ 0.03 \end{array}$	2.62 2.70 2.62 2.59 1.01 0.10 0.18 0.10 0.07 0.05	4.53 4.90 4.53 4.53 2.75 0.26 0.63 0.26 0.26 0.26 0.08	4.99 5.07 4.99 4.99 3.49 0.21 0.29 0.21 0.21 0.21 0.00
Real Time Market10 Min Spin Long Island (K)10 Min Spin NYC (J)10 Min Spin SENY (GHI)10 Min Spin East (F)10 Min Spin West (ABCDE)10 Min Non Synch Long Island (K)10 Min Non Synch NYC (J)10 Min Non Synch SENY (GHI)10 Min Non Synch East (F)10 Min Non Synch West (ABCDE)30 Min Long Island (K)	3.75 3.75 3.75 3.75 2.64 1.13 1.13 1.13 1.13 1.13 0.40 0.05	2.96 2.96 2.96 2.03 0.02 0.02 0.02 0.02 0.02 0.00 0.00	3.57 3.57 3.57 2.78 0.03 0.03 0.03 0.03 0.03 0.03 0.02 0.02	1.51 1.51 1.51 1.51 0.49 0.12 0.12 0.12 0.12 0.12 0.00 0.00	0.90 1.16 0.90 0.90 0.15 0.16 0.42 0.16 0.16 0.16 0.02 0.02	2.38 3.77 2.38 2.35 1.25 1.68 3.07 1.68 1.65 1.04 1.06	1.67 1.78 1.67 1.60 0.39 1.44 1.56 1.44 1.38 0.27 0.35	1.38 1.71 1.38 1.28 0.99 1.06 1.39 1.06 0.97 0.82 0.91	$\begin{array}{c} 0.80 \\ 1.13 \\ 0.80 \\ 0.52 \\ 0.16 \\ 0.32 \\ 0.64 \\ 0.32 \\ 0.04 \\ 0.03 \\ 0.31 \end{array}$	2.62 2.70 2.62 2.59 1.01 0.10 0.18 0.10 0.07 0.05 0.08	4.53 4.90 4.53 4.53 2.75 0.26 0.63 0.26 0.26 0.26 0.08 0.08	4.99 5.07 4.99 3.49 0.21 0.29 0.21 0.21 0.21 0.00 0.00
Real Time Market         10 Min Spin Long Island (K)         10 Min Spin NYC (J)         10 Min Spin SENY (GHI)         10 Min Spin East (F)         10 Min Spin West (ABCDE)         10 Min Non Synch Long Island (K)         10 Min Non Synch NYC (J)         10 Min Non Synch SENY (GHI)         10 Min Non Synch SENY (GHI)         10 Min Non Synch Keast (F)         10 Min Non Synch West (ABCDE)         30 Min Long Island (K)         30 Min NYC (J)	3.75 3.75 3.75 2.64 1.13 1.13 1.13 1.13 0.40 0.05 0.05	2.96 2.96 2.96 2.03 0.02 0.02 0.02 0.02 0.02 0.00 0.00	3.57 3.57 3.57 2.78 0.03 0.03 0.03 0.03 0.03 0.02 0.02 0.02	$\begin{array}{c} 1.51\\ 1.51\\ 1.51\\ 1.51\\ 0.49\\ 0.12\\ 0.12\\ 0.12\\ 0.12\\ 0.12\\ 0.00\\ 0.00\\ 0.00\\ 0.00\\ \end{array}$	0.90 1.16 0.90 0.15 0.16 0.42 0.16 0.16 0.02 0.02 0.12	2.38 3.77 2.38 2.35 1.25 1.68 3.07 1.68 1.65 1.04 1.06 1.84	1.67 1.78 1.60 0.39 1.44 1.56 1.44 1.38 0.27 0.35 0.36	1.38 1.71 1.38 1.28 0.99 1.06 1.39 1.06 0.97 0.82 0.91 0.93	$\begin{array}{c} 0.80\\ 1.13\\ 0.80\\ 0.52\\ 0.16\\ 0.32\\ 0.64\\ 0.32\\ 0.04\\ 0.03\\ 0.31\\ 0.31\\ \end{array}$	2.62 2.70 2.62 2.59 1.01 0.10 0.18 0.10 0.07 0.05 0.08 0.08	$\begin{array}{c} 4.53 \\ 4.90 \\ 4.53 \\ 4.53 \\ 2.75 \\ 0.26 \\ 0.63 \\ 0.26 \\ 0.26 \\ 0.08 \\ 0.08 \\ 0.08 \\ 0.08 \end{array}$	4.99 5.07 4.99 4.99 3.49 0.21 0.29 0.21 0.21 0.21 0.21 0.00 0.00
Real Time Market         10 Min Spin Long Island (K)         10 Min Spin NYC (J)         10 Min Spin East (F)         10 Min Spin West (ABCDE)         10 Min Non Synch Long Island (K)         10 Min Non Synch NYC (J)         10 Min Non Synch East (F)         10 Min Non Synch SENY (GHI)         10 Min Non Synch SENY (GHI)         10 Min Non Synch Beast (F)         10 Min Non Synch West (ABCDE)         30 Min Long Island (K)         30 Min NYC (J)         30 Min SENY (GHI)	3.75 3.75 3.75 2.64 1.13 1.13 1.13 1.13 0.40 0.05 0.05 0.05	2.96 2.96 2.96 2.03 0.02 0.02 0.02 0.02 0.02 0.00 0.00	3.57 3.57 3.57 2.78 0.03 0.03 0.03 0.03 0.02 0.02 0.02 0.02	$\begin{array}{c} 1.51\\ 1.51\\ 1.51\\ 1.51\\ 0.49\\ 0.12\\ 0.12\\ 0.12\\ 0.12\\ 0.12\\ 0.12\\ 0.00\\ 0.00\\ 0.00\\ 0.00\\ 0.00\\ 0.00\\ \end{array}$	0.90 1.16 0.90 0.15 0.16 0.42 0.16 0.16 0.02 0.02 0.12 0.02	2.38 3.77 2.38 2.35 1.25 1.68 3.07 1.68 1.65 1.04 1.06 1.84 1.06	1.67 1.78 1.60 0.39 1.44 1.56 1.44 1.38 0.27 0.35 0.36 0.35	1.38 1.71 1.38 1.28 0.99 1.06 1.39 1.06 0.97 0.82 0.91 0.93 0.91	$\begin{array}{c} 0.80\\ 1.13\\ 0.80\\ 0.52\\ 0.16\\ 0.32\\ 0.64\\ 0.32\\ 0.04\\ 0.03\\ 0.31\\ 0.31\\ 0.31\end{array}$	2.62 2.70 2.62 2.59 1.01 0.10 0.18 0.10 0.07 0.05 0.08 0.08 0.08	$\begin{array}{c} 4.53 \\ 4.90 \\ 4.53 \\ 4.53 \\ 2.75 \\ 0.26 \\ 0.63 \\ 0.26 \\ 0.26 \\ 0.08 \\ 0.08 \\ 0.08 \\ 0.08 \\ 0.08 \\ 0.08 \end{array}$	$\begin{array}{c} 4.99\\ 5.07\\ 4.99\\ 3.49\\ 0.21\\ 0.29\\ 0.21\\ 0.21\\ 0.21\\ 0.00\\ 0.00\\ 0.00\\ 0.00\\ 0.00\\ 0.00\\ \end{array}$
Real Time Market10 Min Spin Long Island (K)10 Min Spin NYC (J)10 Min Spin SENY (GHI)10 Min Spin West (ABCDE)10 Min Non Synch Long Island (K)10 Min Non Synch NYC (J)10 Min Non Synch SENY (GHI)10 Min Non Synch East (F)10 Min Non Synch Kest (ABCDE)30 Min Long Island (K)30 Min Sensy (GHI)30 Min East (F)	3.75 3.75 3.75 2.64 1.13 1.13 1.13 1.13 1.13 0.40 0.05 0.05 0.05 0.05	2.96 2.96 2.96 2.03 0.02 0.02 0.02 0.02 0.00 0.00 0.00	3.57 3.57 3.57 2.78 0.03 0.03 0.03 0.03 0.02 0.02 0.02 0.02	$\begin{array}{c} 1.51\\ 1.51\\ 1.51\\ 1.51\\ 0.49\\ 0.12\\ 0.12\\ 0.12\\ 0.12\\ 0.12\\ 0.12\\ 0.00\\$	0.90 1.16 0.90 0.15 0.16 0.42 0.16 0.16 0.02 0.02 0.12 0.02 0.02 0.02	2.38 3.77 2.38 2.35 1.25 1.68 3.07 1.68 1.65 1.04 1.06 1.84 1.06 1.04	1.67 1.78 1.60 0.39 1.44 1.56 1.44 1.38 0.27 0.35 0.36 0.35 0.28	1.38 1.71 1.38 1.28 0.99 1.06 1.39 1.06 0.97 0.82 0.91 0.93 0.91 0.82	$\begin{array}{c} 0.80\\ 1.13\\ 0.80\\ 0.52\\ 0.16\\ 0.32\\ 0.64\\ 0.32\\ 0.04\\ 0.03\\ 0.31\\ 0.31\\ 0.31\\ 0.31\\ 0.03\\ \end{array}$	2.62 2.70 2.62 2.59 1.01 0.10 0.18 0.07 0.05 0.08 0.08 0.08 0.08 0.05	$\begin{array}{c} 4.53 \\ 4.90 \\ 4.53 \\ 4.53 \\ 2.75 \\ 0.26 \\ 0.63 \\ 0.26 \\ 0.08 \\ 0.08 \\ 0.08 \\ 0.08 \\ 0.08 \\ 0.08 \\ 0.08 \end{array}$	$\begin{array}{c} 4.99\\ 5.07\\ 4.99\\ 3.49\\ 0.21\\ 0.29\\ 0.21\\ 0.21\\ 0.21\\ 0.21\\ 0.00\\$
Real Time Market10 Min Spin Long Island (K)10 Min Spin NYC (J)10 Min Spin SENY (GHI)10 Min Spin East (F)10 Min Spin West (ABCDE)10 Min Non Synch Long Island (K)10 Min Non Synch NYC (J)10 Min Non Synch SENY (GHI)10 Min Non Synch East (F)10 Min Non Synch West (ABCDE)30 Min Long Island (K)30 Min SENY (GHI)30 Min SENY (ABCDE)	3.75 3.75 3.75 2.64 1.13 1.13 1.13 1.13 1.13 0.40 0.05 0.05 0.05 0.05 0.05 0.05	2.96 2.96 2.96 2.03 0.02 0.02 0.02 0.02 0.00 0.00 0.00	3.57 3.57 3.57 2.78 0.03 0.03 0.03 0.03 0.02 0.02 0.02 0.02 0.02 0.02 0.02 0.02	1.51 1.51 1.51 0.49 0.12 0.12 0.12 0.12 0.00 0.00 0.00 0.00 0.00 0.00 0.00	0.90 1.16 0.90 0.15 0.16 0.42 0.16 0.16 0.02 0.02 0.02 0.02 0.02 0.02 0.02	2.38 3.77 2.38 2.35 1.25 1.68 3.07 1.68 1.65 1.04 1.06 1.84 1.06 1.04 1.04	1.67 1.78 1.67 1.60 0.39 1.44 1.56 1.44 1.38 0.27 0.35 0.35 0.36 0.35 0.28 0.27	1.38 1.71 1.38 1.28 0.99 1.06 1.39 1.06 0.97 0.82 0.91 0.93 0.91 0.82 0.82	$\begin{array}{c} 0.80\\ 1.13\\ 0.80\\ 0.52\\ 0.16\\ 0.32\\ 0.64\\ 0.32\\ 0.04\\ 0.03\\ 0.31\\ 0.31\\ 0.31\\ 0.03\\ 0.03\\ 0.03\\ 0.03\\ \end{array}$	2.62 2.70 2.62 2.59 1.01 0.10 0.18 0.07 0.05 0.08 0.08 0.08 0.05 0.05	$\begin{array}{c} 4.53 \\ 4.90 \\ 4.53 \\ 4.53 \\ 2.75 \\ 0.26 \\ 0.63 \\ 0.26 \\ 0.26 \\ 0.08 \\ 0.$	$\begin{array}{c} 4.99\\ 5.07\\ 4.99\\ 3.49\\ 0.21\\ 0.29\\ 0.21\\ 0.21\\ 0.21\\ 0.21\\ 0.00\\$
Real Time Market10 Min Spin Long Island (K)10 Min Spin NYC (J)10 Min Spin SENY (GHI)10 Min Spin West (ABCDE)10 Min Non Synch Long Island (K)10 Min Non Synch NYC (J)10 Min Non Synch SENY (GHI)10 Min Non Synch East (F)10 Min Non Synch Kest (ABCDE)30 Min Long Island (K)30 Min Sensy (GHI)30 Min East (F)	3.75 3.75 3.75 2.64 1.13 1.13 1.13 1.13 1.13 0.40 0.05 0.05 0.05 0.05	2.96 2.96 2.96 2.03 0.02 0.02 0.02 0.02 0.00 0.00 0.00	3.57 3.57 3.57 2.78 0.03 0.03 0.03 0.03 0.02 0.02 0.02 0.02	$\begin{array}{c} 1.51\\ 1.51\\ 1.51\\ 1.51\\ 0.49\\ 0.12\\ 0.12\\ 0.12\\ 0.12\\ 0.12\\ 0.12\\ 0.00\\$	0.90 1.16 0.90 0.15 0.16 0.42 0.16 0.16 0.02 0.02 0.12 0.02 0.02 0.02	2.38 3.77 2.38 2.35 1.25 1.68 3.07 1.68 1.65 1.04 1.06 1.84 1.06 1.04	1.67 1.78 1.60 0.39 1.44 1.56 1.44 1.38 0.27 0.35 0.36 0.35 0.28	1.38 1.71 1.38 1.28 0.99 1.06 1.39 1.06 0.97 0.82 0.91 0.93 0.91 0.82	$\begin{array}{c} 0.80\\ 1.13\\ 0.80\\ 0.52\\ 0.16\\ 0.32\\ 0.64\\ 0.32\\ 0.04\\ 0.03\\ 0.31\\ 0.31\\ 0.31\\ 0.31\\ 0.03\\ \end{array}$	2.62 2.70 2.62 2.59 1.01 0.10 0.18 0.07 0.05 0.08 0.08 0.08 0.08 0.05	$\begin{array}{c} 4.53 \\ 4.90 \\ 4.53 \\ 4.53 \\ 2.75 \\ 0.26 \\ 0.63 \\ 0.26 \\ 0.08 \\ 0.08 \\ 0.08 \\ 0.08 \\ 0.08 \\ 0.08 \\ 0.08 \end{array}$	$\begin{array}{c} 4.99\\ 5.07\\ 4.99\\ 3.49\\ 0.21\\ 0.29\\ 0.21\\ 0.21\\ 0.21\\ 0.21\\ 0.00\\$

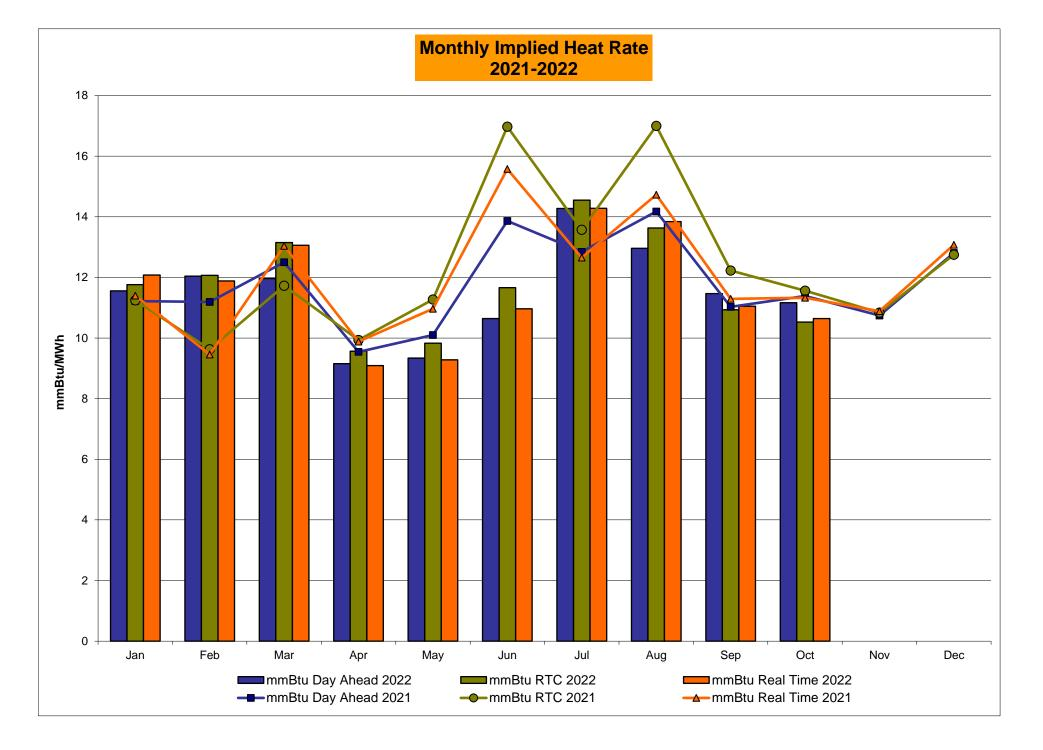
## NYISO Markets Ancillary Services Statistics - Unweighted Price (\$/MWH) - RT



Market Mitigation and Analysis Prepared: 11/9/2022 2:14 PM

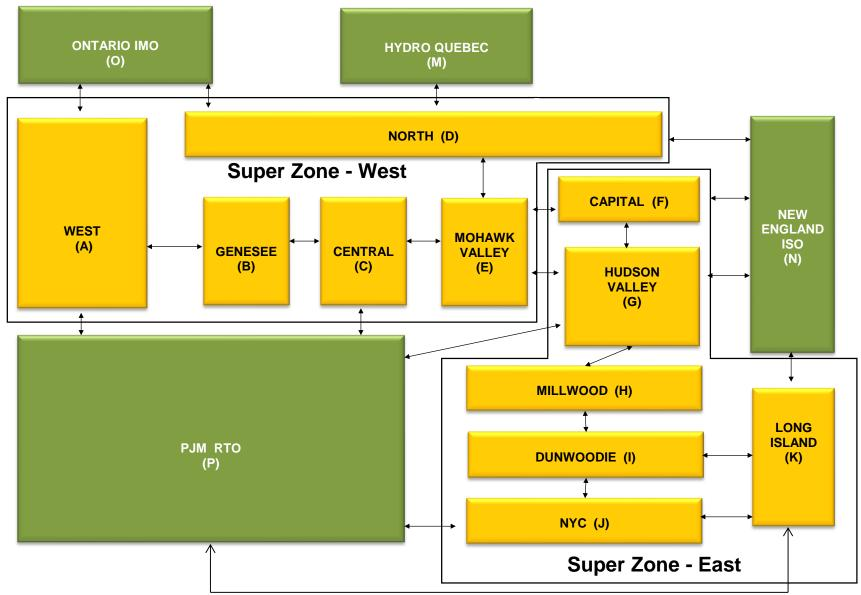






Market Mitigation and Analysis Prepared: 11/9/2022 2:12 PM

# NYISO LBMP ZONES



Market Mitigation and Analysis Prepared: 11/9/2022 2:15 PM

#### Billing Codes for Chart C

Chart - C Category Name	Billing Code	Billing Category Name
Bid Production Cost Guarantee Balancing	81203	Balancing NYISO Bid Production Cost Guarantee - Internal Units
Bid Production Cost Guarantee Balancing	81204	Balancing NYISO Bid Production Cost Guarantee - External Units
Bid Production Cost Guarantee Balancing	81205	Balancing NYISO Bid Production Cost Guarantee Expenditure due to Curtailed Imports
Bid Production Cost Guarantee Balancing	81208	Balancing NYISO Bid Production Cost Guarantee - Internal Units
Bid Production Cost Guarantee Balancing	81209	Balancing NYISO Bid Production Cost Guarantee - External Units
Bid Production Cost Guarantee Balancing	81213	Balancing NYISO Bid Production Cost Guarantee Expenditure due to Curtailed Imports
Bid Production Cost Guarantee DAM	81201	DAM NYISO Bid Production Cost Guarantee - Internal Units
Bid Production Cost Guarantee DAM	84001	EDRP/SCR Demand Response - Local
Bid Production Cost Guarantee DAM	84101	EDRP/SCR Demand Response - NYISO Wide
Bid Production Cost Guarantee DAM	81401	DAM Price Responsive Load Program
Bid Production Cost Guarantee DAM	81202	DAM NYISO Bid Production Cost Guarantee - External Units
Bid Production Cost Guarantee DAM	81206	DAM NYISO Bid Production Cost Guarantee - Internal Units
Bid Production Cost Guarantee DAM	81207	DAM NYISO Bid Production Cost Guarantee - External Units
Bid Production Cost Guarantee DAM Virtual	81501	DAM Virtual Bid Production Cost Guarantee
DAM Contract Balancing	81315	DAM Contract Balancing
DAM Contract Balancing	81317	DAM Contract Balancing
Local Reliability Balancing	81002	Balancing Local Reliability Bid Production Cost Guarantee
Local Reliability Balancing	83901	Margin Restoration (MOB) Revenue
Local Reliability DAM	81001	DAM Local Reliability Bid Production Cost Guarantee
NYISO Cost of Operations	80901	NYISO Cost Of Operations
NYISO Cost of Operations	80902	NYISO Cost Of Operations
NYISO Cost of Operations	83501	NYISO Cost Of Operations
NYISO Cost of Operations	83502	NYISO Cost Of Operations
Residuals Balancing	81302	Balancing Market Energy Residual
Residuals Balancing	81304	Balancing Market Loss Residual
Residuals Balancing	81305	Balancing Market Congestion Balancing
Residuals Balancing	81306	Emergency Energy Purchases
Residuals Balancing	81307	Emergency Energy Sales
Residuals Balancing	81309	Balancing Market Energy Residual
Residuals Balancing	81311	Balancing Market Loss Residual
Residuals Balancing	81312	Balancing Market Congestion Balancing
Residuals Balancing	81313	Emergency Energy Purchases
Residuals Balancing	81314	Emergency Energy Sales
Residuals DAM	81301	Day Ahead Market Energy Residual
Residuals DAM	81303	Day Ahead Market Loss Residual
Residuals DAM	81308	Day Ahead Market Energy Residual
Residuals DAM	81310	Day Ahead Market Loss Residual

# **Our Mission & Vision**

 $\checkmark$ 

# **Mission**

Ensure power system reliability and competitive markets for New York in a clean energy future



# Vision

Working together with stakeholders to build the cleanest, most reliable electric system in the nation



# Summary Description of Upcoming Regulatory Compliance Filings, Recently Submitted Filings and Issued Orders on NYISO Matters

# **Upcoming Compliance Filings**

Filing Due Date	Upcoming Compliance Filings (Description)	Docket Number

## **Recently Issued Orders**

Filing Date	Filing Summary (Order Issued)	Order Date	Order Summary	Docket Number
	NYISO-Central Hudson joint Section 205 filing of an executed Amended and Restated Transmission Project Interconnection Agreement (SA No. 2605) among the NYISO, Central Hudson, and New York Transco for the New York Energy Solution Project.		An Order accepted the e amended agreement effective September 1, 2022, as requested	ER22-2845-000
	NYISO-Central Hudson joint Section 205 filing of an executed Engineering, Procurement, and Construction Agreement (SA No. 2731) entered into by the NYISO, Central Hudson, and Flint Mine Solar, LLC in connection with the Flint Mine Solar project.		An Order accepted the submission, effective July 29, 2022, as requested.	ER23-15-000

# **Recently Submitted Filings**

Filing Date	Filing Summary (Order Issued)	Docket Number
10/26/2022	NYISO answer in response to FERC's July 28, 2022 order to show cause regarding the NYISO's Transmission Congestion Contracts ("TCCs") collateral requirements.	EL22-64-000
10/27/2022	Filing on behalf of LS Power Grid New York Corporation I ("LSPGNY") of proposed revisions to its depreciation rates.	ER23-218-000
10/31/2022	NYISO's Q3 2022 Electronic Quarterly Report (EQR).	ER02-2001-000

11/02/2022	Section 205 filing of proposed tariff revisions to modify the time period used to calculate a Customer's share of a bad debt loss resulting from non-payment of money owed to the NYISO by another Customer.	ER23-349-000
11/07/2022	The NYISO joined the IRC's reply comments on FERC's NOPR related to credit-related information sharing.	RM22-13-000
11/10/2022	The NYISO filed a request for a one-time prospective waiver of Section 5.13.1 of the NYISO's Market Administration and Control Area Services Tariff regarding the posting of the Monthly Auction results.	ER23-418-000
11/10/2022	NYISO comments in response to FERC's NOPR regarding a proposed Duty of Candor Rule	RM22-20-000
11/14/2022	NYISO filed a notice of withdrawal of its November 10, 2022 prospective waiver request of Services Tariff 5.13.1	ER23-418-000
11/14/2022	NYISO informational filing re: interconnection study metrics for the third quarter of 2022 consistent with the requirements of Order Nos. 845 and 845-A.	ER19-1949-000
11/14/2022	NYISO compliance filing to fulfill the directives of FERC's June 17, 2022 on the NYISO's Order No. 2222 compliance filing.	ER21-2460-003
11/14/2022	NYISO filed a request for an extension of time of the effective date for NYISO's Order No. 2222 compliance implementation date	ER21-2460-004
11/15/2022	NYISO filed a supplement to its November 14, 2022 motion to extend the effective date of its Order No. 2222 compliance tariff revisions, to include an inadvertently omitted page.	ER21-2460-000, -003
11/15/2022	NYISO filed a motion to intervene and comments on Clean Path New York's request for a waiver of certain requirements of the NYISO's OATT.	ER23-253-000
11/17/2022	NYISO submission of amendment and report of costs and expense for amendment to interest rate provisions of revolver loan per Ordering Clause 6	PSC Case No. 18-E-0439
11/17/2022	Joint NYISO NYPA Section 205 filing of an executed Large Generator Interconnection Agreement (LGIA) among NYISO, NYPA, and North Side Energy Center for the North Side Solar Project (SA No. 2739). Contains CEII.	ER23-455-000